



G31EPS Li (JB12) HONG KONG



1SJB1-417E1

)

G31EPS Li

PARTS CATALOGUE ©2017 by Yamaha Motor Co., Ltd. 1st edition, October 2017 All rights reserved. Any reprinting or unauthorized use without the written permission of Yamaha Motor Co., Ltd. is expressly prohibited. Printed in Japan.

FOREWORD

This Parts Catalogue is related to the parts for the model(s) on the cover page. When you are ordering replacement parts, please refer to this Parts Catalogue and quote both part numbers and part names correctly.

1. Modifications or additions which have been made after the issue of the Parts Catalogue will be announced in the Parts News.

It is advisable that you make the necessary corrections to the Parts Catalogue according to the Parts News.

2. Abbreviations

The following abbreviations are used in this Parts Catalogue.

- "UR" Use specified parts number.
- "UN" Use as many as needed.
- "AP" Alternate Parts
- "LM" Locally Made (Parts need to be ordered locally)
- "F#" Frame No. (Applicable machine No.)
- "O/S" Over Size
- 3. The number of components for assembly
 - Parts, which are to be supplied in an assembly, are listed with a dot (.) in front of the part name as shown below.
 - The numeral appearing to the right of each component part indicates the quantity of parts for each assembly unit.

| PART NO. | DESCRIPTION | Q'TY REMARKS |
|--------------|--------------------------|--------------|
| 2F5-83310-60 | FRONT FLASHER LIGHT ASSY | 2 |
| 115-83311-60 | .BULB (6V–18W) | 1 |

4. Applicable colours of graphics are represented in the "REMARKS" as shown below.

| PART NO. | DESCRIPTION | Q'TY | REMARKS |
|-----------------|---------------------|------|---------|
| 2N4-24110-00-X5 | 5 FUEL TANK COMP. | 2 | MXR |
| 3J1-24240-10 | .GRAPHIC, FUEL TANK | 1 | FOR MXR |

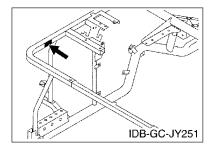
5. Note that the illustrations for reference in finding parts numbers are not to be used for assembling. When assembling, please use the applicable service manual.

6. The asterisk (*) before a reference number indicates modified items after the first edition.

FOREWORD

7. Applicable Serial No.

Frame Serial No.



8. Applicable Colour Code (The (*) mark shows Model colour.)

| Abbreviation | Colour Name | Colour Code |
|--------------|-------------------------------|-------------|
| DNGM3(*) | DARK GRAYISH GREEN METALLIC 3 | 0712 |
| DPBMC(*) | DEEP PURPLISH BLUE METALLIC C | 0564 |
| DRMD(*) | DULL RED METALLIC D | 0779 |
| RW(*) | RADICAL WHITE | 00UJ |
| VDGS1(*) | VERY DARK GREEN SOLID 1 | 0614 |
| | | |
| | | |
| | | |
| | | |
| | | |

9. Quantity Column Information

| Column No. | Name Of Q'ty Column | Destination |
|------------|---------------------|-------------|
| 1 | JB12 | HONG KONG |
| | | |
| | | |
| | | |
| | | |

10. Applicable Starting Serial No.

Frame Serial No.

| Serial No. | Name Of Q'ty Column | Model Code |
|-------------|---------------------|------------|
| JB1-0230101 | JB12 | JB12 |
| | | |
| | | |
| | | |
| | | |

CONTENTS

BODY

| REAR ARM & SUSPENSION | 1 |
|--------------------------|----|
| FRAME | 2 |
| FRONT SUSPENSION & WHEEL | 3 |
| STEERING | 5 |
| BRAKE | 7 |
| BRAKE 2 | В |
| BRAKE 3 | 10 |
| BRAKE 4 | 12 |
| FRONT MASTER CYLINDER | 13 |
| ACCELERATOR | 15 |

DRIVE

| TRANSAXLE | |
|------------------------|----|
| REAR AXLE & WHEEL | |
| WINDSHIELD(SPLIT TYPE) | 19 |
| BUMPER | |
| BODY | 22 |
| BODY 2 | 24 |
| BODY FITTING | 26 |
| SUN ROOF | 27 |
| SEAT | |

ELECTRICAL

| ELECTRIC MOTOR | 31 |
|----------------|----|
| CONTROL UNIT | 32 |
| ELECTRICAL 1 | 33 |

INDEX

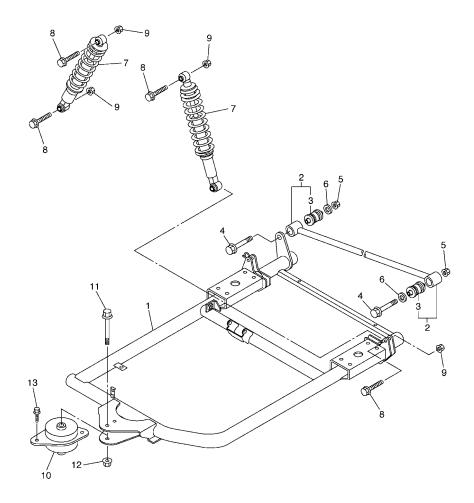
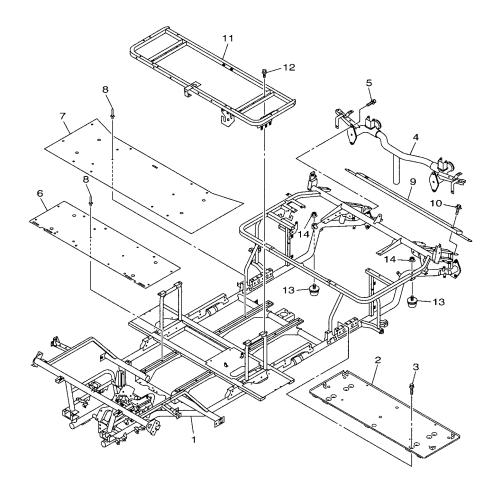


FIG. 1 REAR ARM & SUSPENSION

| REF. PART NO. | DESCRIPTION | JB12 | | REMARKS |
|-----------------|---------------------------|------|------|---------|
| 1 JB8-22110-00 | REAR ARM COMP. | 1 | | |
| 2 JB2-22172-00 | ARM, REAR 2 | 1 | | |
| 3 JX4–22124–00 | .BUSH 2 | 2 | | |
| 4 95812–12065 | BOLT, FLANGE | 2 | | |
| 5 90185-12009 | NUT, SELF-LOCKING | 2 | | |
| 6 90201–121J0 | WASHER, PLATE | 2 | | |
| 7 JY3–22210–00 | SHOCK ABSORBER ASSY, REAR | 2 | | |
| 8 95812–10045 | BOLT, FLANGE | 4 | | |
| 9 95602–10200 | NUT, S/L FLANGE | 4 | | |
| 10 JX4–22123–00 | BUSH 1 | 1 | | |
| 11 90105–12031 | BOLT, FLANGE | 1 | | |
| 12 95602-12200 | NUT, SELF-LOCKING | 1 | | |
| 13 95812-10016 | BOLT, FLANGE | 2 | | |
| | | | | |
| | | | | |
| | | | | |
| | | | | |
| | | | | |
| | | | | |
| | | | | |
| | | | | |
| | | | | |
| | | | | |
| | | | | |
| | | | | |
| | | | | |
| | | | | |
| | | | | |





| REF. NO. | PART NO. | DESCRIPTION | JB12 | | | REMARKS |
|-------------|---------------------|---------------------------|------|----------|----------------|---------|
| 1 JE | 39–22501–09 | FRAME COMP. | 1 | | | |
| 2 JE | 38–22506–L9 | RR, CROSS MEMBER SUB ASSY | 1 | | | |
| 3 95 | 5822-08016 | BOLT, FLANGE | 4 | | | |
| 4 JY | Y6–22504–00 | RR. SUB-FRAME COMP. | 1 | | | |
| 5 95 | 5822–10025 | BOLT, FLANGE | 4 | | | |
| 6 JE | 32–22571–00 | PANEL 1 | 1 | ++- | ++ | |
| 7 JY | / 2–22572–00 | PANEL 2 | 1 | | | |
| 890 | 0267-48101 | RIVET, BLIND | 20 | | | |
| 9 J> | (4–22597–00 | REINFORCEMENT 2 | 1 | | | |
| 10 95 | 5812–08020 | BOLT, FLANGE | 2 | | | |
| 11 JY | /3–78460–00 | SEAT FRAME COMP. | 1 | ++- | <u>+</u> + | |
| 12 95 | 5802-06012 | BOLT, FLANGE | 4 | | | |
| 13 50 | GJ-22426-00 | BUMP, STOP | 2 | | | |
| 14 95 | 5602–06200 | NUT, SELF-LOCKING | 2 | | | |
| | | | | | | |
| | | | | ++- | ++ | |
| | | | | | | |
| | | | | | | |
| | | | | | | |
| | | | | | | |
| | | | | ++- | | |
| | | | | | | |
| | | | | | | |
| | | | | | | |
| | | | | | | |
| | | | | <u> </u> | | |
| | | | | | | |
| | | | | | | |
| | | | | | | |

JB12417-S020

FIG. 2 FRAME

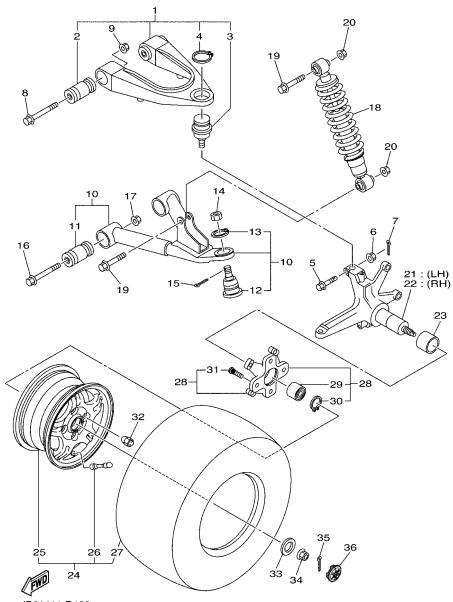




FIG. 3 FRONT SUSPENSION & WHEEL

| REF. NO. | PART NO. | DESCRIPTION | JB12 | | REMARKS |
|-------------|------------|--------------------------------|------|------|----------|
| 1 JB2 | 2–23540–00 | FRONT UPPER ARM COMP. (LEFT) | 2 | | |
| 2 2HF | R–23526–00 | .BUSH | 2 | | |
| 3 JX4 | 1–23549–01 | .BALL JOINT 1 | 1 | | |
| 4 990 | 009–30400 | .CIRCLIP | 1 | | |
| 5 901 | 105–10728 | BOLT, FLANGE | 2 | | |
| 6 957 | 702–10500 | NUT, FLANGE | 2 | | |
| 7 914 | 402–25020 | PIN, COTTER | 2 | | |
| 8 901 | 105–10116 | BOLT, FLANGE | 4 | | |
| 9 956 | 607–10200 | NUT, U FLANGE | 4 | | |
| 10 JY8 | 3–23570–01 | FRONT LOWER ARM COMP. | 2 | | |
| 11 2HF | R–23526–00 | .BUSH | 2 | | |
| 12 JX4 | 4–23579–01 | .BALL JOINT 2 | 1 | | |
| 13 990 | 009–32400 | CIRCLIP | 1 | | |
| 14 901 | 171–12001 | NUT, CASTLE | 2 | | |
| 15 914 | 102–25020 | PIN, COTTER | 2 | | |
| 16 901 | 105–10221 | BOLT, FLANGE | 4 | | |
| 17 956 | 602-10200 | NUT, S/L FLANGE | 4 | | |
| 18 JY4 | 4–23350–00 | SHOCK ABSORBER ASSY | 2 | | |
| 19 958 | 322-10045 | BOLT, FLANGE | 4 | | |
| 20 956 | 602-10200 | NUT, S/L FLANGE | 4 | | |
| 21 JX2 | 2–23510–00 | KNUCKLE, STEERING COMP. (LEFT) | 1 | | |
| 22 JX2 | 2–23520–00 | STEERING KNUCKLE COMP. (RIGHT) | 1 | | |
| 23 903 | 387–30006 | COLLAR | 2 | | |
| 24 JY2 | 2–25100–00 | AL WHEEL ASSY (190/50-12-4PR) | 2 | | |
| 25 JY8 | 3–25180–00 | .WHEEL COMP. (ALUMINIUM) | 1 | | |
| 26 939 | 900–00022 | .VALVE, RIM (TR413) | 1 | | TAIHEIYO |
| 27 JX4 | 1–2510S–20 | .TIRE (190/50-12-4PR KENDA) | 1 | | |

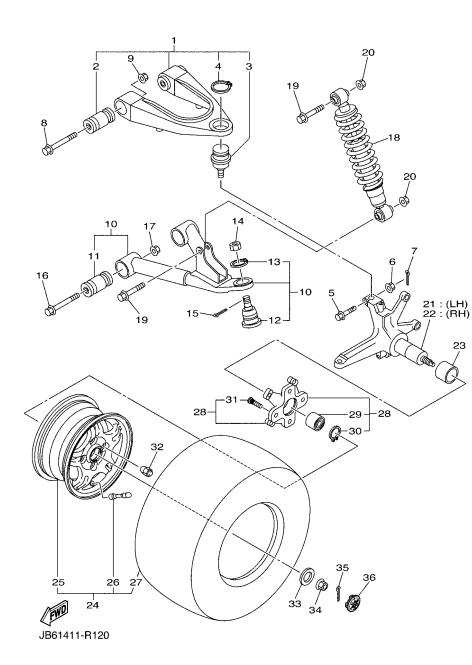
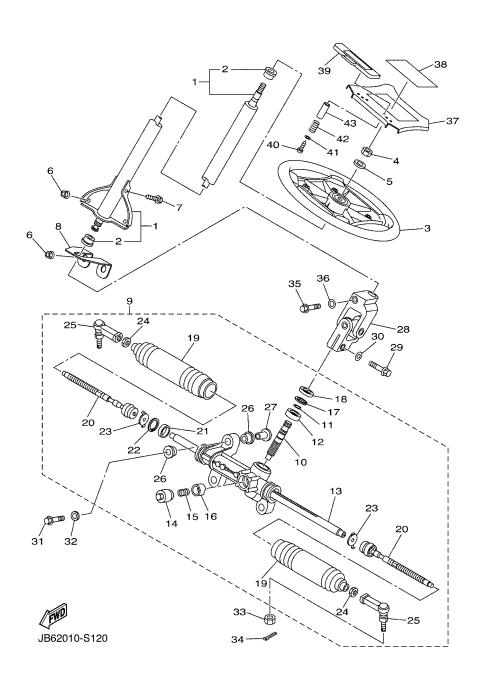


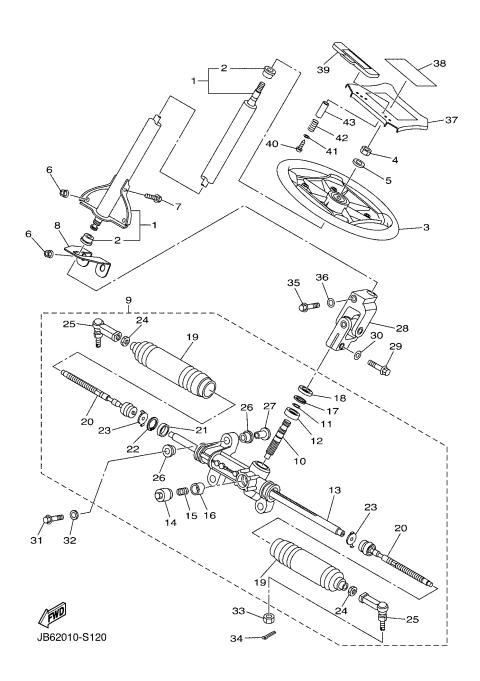
FIG. 3 FRONT SUSPENSION & WHEEL

| REF. NO. | PART NO. | DESCRIPTION | JB12 | | | REMARKS |
|-------------|----------|------------------|-------|------|------|---------|
| 28 JY2-25 | 5110-00 | HUB ASSY, FRONT | 2 | | | |
| 29 93305- | 00602 | .BEARING | 1 | | | |
| 30 99009- | -55500 | CIRCLIP | 1 | | | |
| 31 90114- | 10019 | .BOLT, SERRATION | 4 | | | |
| 32 90179- | -10031 | NUT | 8 | | | |
| 33 90201- | -163M0 | WASHER, PLATE | 2 | | | |
| 34 95604- | -16200 | NUT, U FLANGE | 2 | | | |
| 35 91402- | -25020 | PIN, COTTER | 2 | | | |
| 36 JY8–25 | 512A-01 | CAP, WHEEL | 2 | | | |
| | | | | | | |
| | | | | | | |
| | | | | | | |
| | | | | | | |
| | | | | | | |
| | | | | | | |
| | | | | | | |
| | | | | | | |
| | | | | | | |
| | | | | | | |
| | | | | | | |
| | | | | | | |
| | | | | | | |
| | | | | | | |
| | | | | | | |
| | | | | | | |
| | | | | | | |
| | | | | | | |
| | | | | | | |
| | | | | | | |
| | | | | | | |
| | | | | | | |
| | | | | | | |



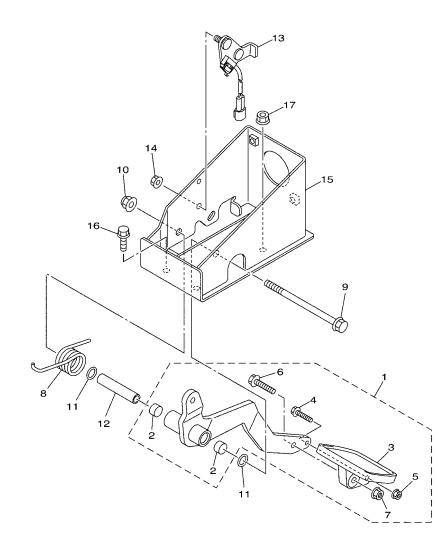
| FIG. 4 | STEERING |
|--------|----------|
|--------|----------|

| REF. NO. | PART NO. | DESCRIPTION | JB12 | | REMARKS |
|-------------|-----------|----------------------|------|-------|---------|
| 1 JY6 | -23810-00 | STEERING COLUMN ASSY | 1 | | |
| 2 J50- | -23857-00 | .HOLDER | 2 | | |
| 3 JN5 | -23838-00 | WHEEL, STEERING | 1 | | |
| 4 956 | 02–12100 | NUT, U | 1 | | |
| 5 9020 | 01–12190 | WASHER, PLATE | 1 | | |
| 6 9570 | 02–08500 | NUT, FLANGE | 4 | + | |
| 7 958 | 12–08020 | BOLT, FLANGE | 1 | | |
| 8 JB6 | -2386N-01 | STOPPER | 1 | | |
| 9 JX4 | -2340001 | STEERING ASSY | 1 | | |
| 10 JX4 | –2387A–01 | .GEAR,PINION | 1 | | |
| 11 JX4 | -2384N-00 | .CLIP, RING | 1 | + | |
| 12 JX4 | -23812-00 | .BEARING, STEERING | 1 | | |
| 13 JX4 | -2387E-00 | .GEAR, RACK | 1 | | |
| 14 JR7 | -2387G-00 | .COVER, ADJUST | 1 | | |
| 15 JR7 | –2387K–00 | .SPRING, PRESSURE | 1 | | |
| 16 JR7 | -2387F-00 | .PAD, PRESSURE | 1 | + | |
| 17 JR7 | –2387J–00 | .RING, STOPPER | 1 | | |
| 18 JR7 | -23844-00 | .SEAL | 1 | | |
| 19 JR7 | -23848-00 | .BOOTS B | 2 | | |
| 20 JX4 | -23837-00 | .ROD, TIE 2 | 2 | | |
| 21 JR7 | –2467K–00 | .BUSH CAP | 1 | + | |
| 22 JR7 | -23866-00 | .RING, SNAP | 1 | | |
| 23 JR7 | -23894-00 | .WASHER, LOCK 1 | 2 | | |
| 24 JR7 | -23833-00 | .NUT 1 | 2 | | |
| 25 JX4 | -23841-00 | .JOINT, UNIVERSAL 1 | 2 | | |
| 26 JX4 | -23445-00 | .BUSH | 6 | + | |
| 07 184 | -23417-00 | .COLLAR | 3 | | |



| FIG. 4 STE | ERING |
|------------|-------|
|------------|-------|

| REF. PART NO. NO. | DESCRIPTION | JB12 | | REMARKS |
|----------------------|------------------|------|--------------|---------|
| 28 JR9-23823-01 | JOINT 2 | 1 | | |
| 29 JX4–23876–00 | BOLT | 1 | | |
| 30 JX4–23427–00 | WASHER | 1 | | |
| 31 90105–10283 | BOLT, FLANGE | 3 | | |
| 32 90201-105A2 | WASHER, PLATE | 3 | | |
| 33 90171–12001 | NUT, CASTLE | 2 | + | |
| 34 91402–25020 | PIN, COTTER | 2 | | |
| 35 JX4–23876–00 | BOLT | 1 | | |
| 36 JX4–23427–00 | WASHER | 1 | | |
| 37 JN5-78357-10 | HOLDER 1 | 1 | | |
| 38 JY6–77762–10 | LABEL, WARNING 2 | 1 | + | |
| 39 JX4–78358–00 | HOLDER 2 | 1 | | |
| 40 97707–40525 | SCREW, TAPPING | 2 | | |
| 41 90201–044H9 | WASHER, PLATE | 2 | | |
| 42 90502–10013 | SPRING, CONICAL | 2 | | |
| 43 90387–046N7 | COLLAR | 2 | <u> </u> | |
| | | | | |
| | | | | |
| | | | | |
| | | | | |
| | | | + | |
| | | | | |
| | | | | |
| | | | | |
| | | | | |
| | | | <u> </u> | |
| | | | | |
| | | | | |



JB21010-P170

| | A. 5 DHARE | | | 1 1 |
|-----------|--------------|-----------------------|------|---------|
| REI NO | PARINO. | DESCRIPTION | JB12 | REMARKS |
| 1 | JB2-27200-00 | PEDAL, BRAKE | 1 | |
| 2 | 90384–14080 | .BUSH, BIMETAL FORMED | 2 | |
| 3 | JB2-27211-00 | .PEDAL, BRAKE | 1 | |
| 4 | 95822-06030 | .BOLT, FLANGE | 1 | |
| 5 | 95702–06500 | .NUT, FLANGE | 1 | |
| 6 | 95802–08035 | .BOLT, FLANGE | 1 | |
| 7 | 95702–08500 | .NUT, FLANGE | 1 | |
| 8 | 90508-40015 | SPRING, TORSION | 1 | |
| 9 | 95812-10090 | BOLT, FLANGE | 1 | |
| 10 | 90185–10019 | NUT, SELF-LOCKING | 1 | |
| 11 | 93210–132A8 | O-RING | 2 | |
| 12 | 90387–10109 | COLLAR | 1 | |
| 13 | JB2-82530-00 | STOP SWITCH ASSY | 1 | |
| 14 | 95702–08500 | NUT, FLANGE | 2 | |
| 15 | JB2-27263-00 | BRACKET 1 | 1 | |
| 16 | 95822–08014 | BOLT, FLANGE | 2 | |
| 17 | 95702–08500 | NUT, FLANGE | 1 | |
| | | | | |
| | | | | |
| | | | | |
| | | | | |
| | | | | |
| | | | | |
| | | | | |
| | | | | |
| | | | | ++ |
| | | | | |
| | | | | |
| | | | | |

FIG. 5 BRAKE

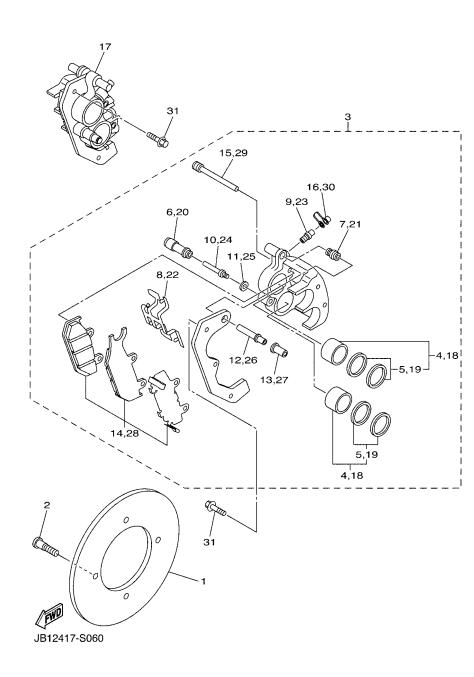
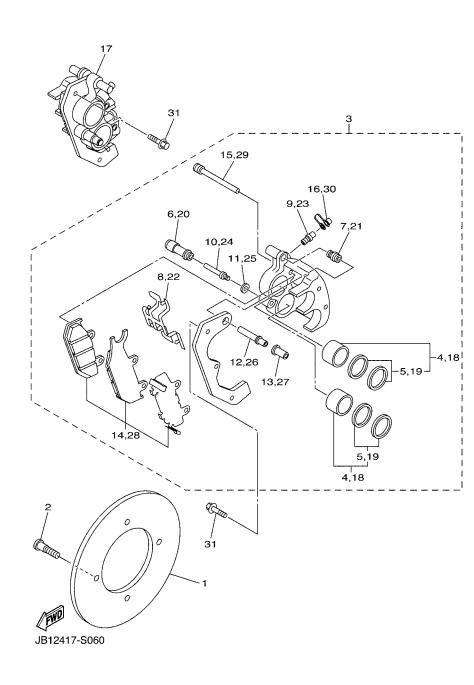


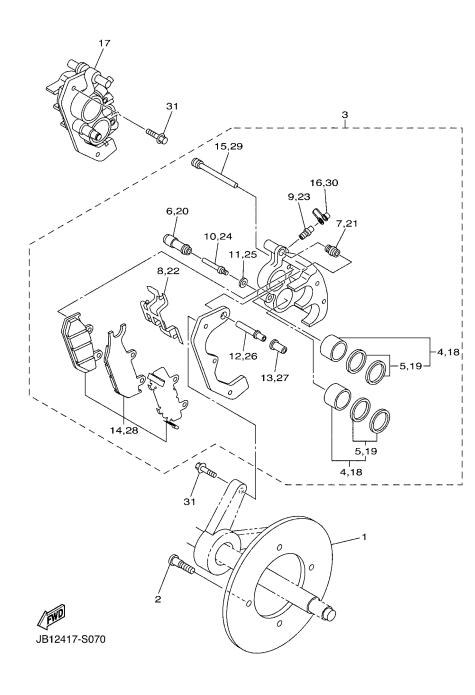
FIG. 6 BRAKE 2

| REF. PAI NO. PAI | RT NO. | DESCRIPTION | JB12 | | REMARKS |
|---------------------|-------------|-----------------|------|------|---------|
| 1 JX2–2582T | -00 DISC, E | BRAKE | 2 | | |
| 2 90109-082 | 21 BOLT | | 8 | | |
| 3 JX2–2580T | -02 CALIPE | ER ASSY (LEFT) | 1 | | |
| 4 3TB-W005 | 7–00 .PISTO | N ASSY, CALIPER | 2 | | |
| 5 3GD-W004 | 17–00CALIF | PER SEAL KIT | 1 | | |
| 6 1UY-25937 | 7–51 .BOOT | 2 | 1 | | |
| 7 3JD-25917 | -00 .BOOT | , CALIPER | 1 | | |
| 8 JX2–25919 | -00 .SUPPO | ORT, PAD | 1 | | |
| 9 1UY-25824 | 4–51 .SCRE | W, BLEED | 1 | | |
| 10 1UY-25926 | 6–51 .BOLT | | 1 | | |
| 11 1UY-25938 | 3–51 .WASH | ER, SPRING | 1 | | |
| 12 3JD-25926 | -00 .BOLT | | 1 | | |
| 13 JX2–25961 | –00 .NUT | | 1 | | |
| 14 JX2–W004 | 5–11 .BRAKI | E PAD KIT | 1 | | |
| 15 3TB-25933 | 3–00 .WASH | ER, PAD PIN | 2 | | |
| 16 1UY-2582 | 5–51 .CAP | | 1 | | |
| 17 JX2-2580L | J–02 CALIPE | ER ASSY (RIGHT) | 1 | | |
| 18 3TB-W005 | 7–00 .PISTO | N ASSY, CALIPER | 2 | | |
| 19 3GD-W004 | 17–00CALIF | PER SEAL KIT | 1 | | |
| 20 1UY-25937 | 7–51 .BOOT | 2 | 1 | | |
| 21 3JD-25917 | '00 .BOOT | , CALIPER | 1 | | |
| 22 JX2-25919 | -00 .SUPPO | ORT, PAD | 1 | | |
| 23 1UY-25824 | 1–51 .SCRE | W, BLEED | 1 | | |
| 24 1UY-25926 | 6–51 .BOLT | | 1 | | |
| 25 1UY-25938 | 3–51 .WASH | ER, SPRING | 1 | | |
| 26 3JD-25926 | 6–00 .BOLT | | 1 | | |
| 27 JX2–25961 | –00 .NUT | | 1 | | |



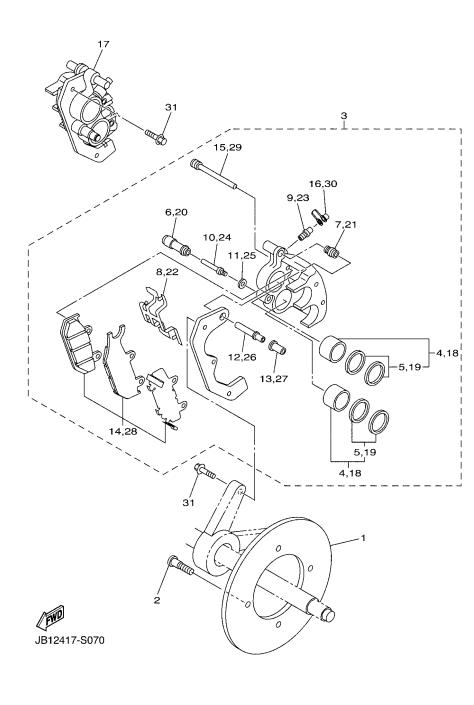
| REF. NO. | PART NO. | DESCRIPTION | JB12 | REMARKS |
|-------------|-------------|------------------|------|---------|
| 28 J | X2-W0045-21 | .BRAKE PAD KIT | 1 | |
| 29 3 | TB-25933-00 | .WASHER, PAD PIN | 2 | |
| 30 1 | UY-25825-51 | .CAP | 1 | |
| 31 9 | 0105–102A9 | BOLT, FLANGE | 4 | |
| | | | | |
| | | | | |
| | | | | |
| | | | | |
| | | | | |
| | | | | |
| | | | | |
| | | | | |
| | | | | |
| | | | | |
| | | | | |
| | | | | |
| | | | | |
| | | | | |
| | | | | |
| | | | | |
| | | | | |

FIG. 6 BRAKE 2



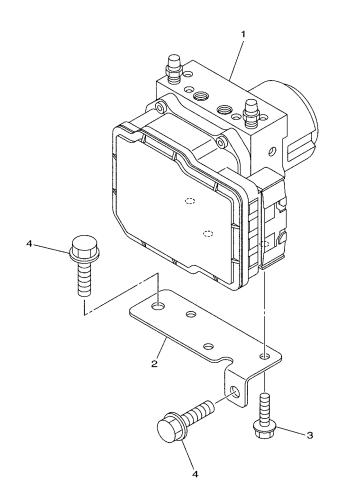
| FIG. 7 | ' BR/ | AKE 3 |
|--------|-------|-------|
|--------|-------|-------|

| REF. PART NO. | DESCRIPTION | JB12 | | | REMARKS |
|-----------------|-----------------------|------|----------|--------|---------|
| 1 JX2-2582T-00 | DISC, BRAKE | 2 | | | |
| 2 90109-08221 | BOLT | 8 | | | |
| 3 JX2-2580T-02 | CALIPER ASSY (LEFT) | 1 | | | |
| 4 3TB-W0057-00 | .PISTON ASSY, CALIPER | 2 | | | |
| 5 3GD-W0047-00 | CALIPER SEAL KIT | 1 | | | |
| 6 1UY-25937-51 | .BOOT 2 | 1 | ++ | -+ | |
| 7 3JD-25917-00 | .BOOT, CALIPER | 1 | | | |
| 8 JX2-25919-00 | .SUPPORT, PAD | 1 | | | |
| 9 1UY-25824-51 | .SCREW, BLEED | 1 | | | |
| 10 1UY-25926-51 | .BOLT | 1 | | | |
| 11 1UY-25938-51 | .WASHER, SPRING | 1 | ++ | -+ | |
| 12 3JD-25926-00 | .BOLT | 1 | | | |
| 13 JX2-25961-00 | .NUT | 1 | | | |
| 14 JX2-W0045-11 | .BRAKE PAD KIT | 1 | | | |
| 15 3TB-25933-00 | .WASHER, PAD PIN | 2 | | | |
| 16 1UY-25825-51 | .CAP | 1 | ++ | | |
| 17 JX2-2580U-02 | CALIPER ASSY (RIGHT) | 1 | | | |
| 18 3TB-W0057-00 | .PISTON ASSY, CALIPER | 2 | | | |
| 19 3GD-W0047-00 | CALIPER SEAL KIT | 1 | | | |
| 20 1UY-25937-51 | .BOOT 2 | 1 | | | |
| 21 3JD-25917-00 | .BOOT, CALIPER | 1 | ++ | | |
| 22 JX2-25919-00 | .SUPPORT, PAD | 1 | | | |
| 23 1UY-25824-51 | .SCREW, BLEED | 1 | | | |
| 24 1UY-25926-51 | .BOLT | 1 | | | |
| 25 1UY-25938-51 | .WASHER, SPRING | 1 | | | |
| 26 3JD-25926-00 | .BOLT | 1 | <u> </u> | | + |
| 27 JX2-25961-00 | .NUT | 1 | | | |
| | | | | | |



| FIG. 7 BRAKE 3 | |
|----------------|--|
|----------------|--|

| REF. PART NO. DESCRIPTION 00 00 0 <th>FIG</th> <th>i. / BRAKE 3</th> <th></th> <th></th> <th></th> <th></th> <th></th> <th></th> | FIG | i. / BRAKE 3 | | | | | | |
|---|-----|--------------|------------------|------|--|---|------|---------|
| 29 3TB-25933-00 .WASHER, PAD PIN 2 30 1UY-25825-51 .CAP 1 | NO. | PART NO. | | JB12 | | | | REMARKS |
| 30 1UY-25825-51 .CAP 1 | 28 | JX2-W0045-21 | .BRAKE PAD KIT | | | | | |
| | 29 | 3TB-25933-00 | .WASHER, PAD PIN | 2 | | | | |
| 31 90105-102A9 BOLT, FLANGE 4 | 30 | 1UY-25825-51 | .CAP | 1 | | | | |
| | 31 | 90105–102A9 | BOLT, FLANGE | 4 | | | | |
| | | | | | | | | |
| | | | | | | | | |
| | | | | | | - | | |
| | | | | | | | | |
| | | | | | | | | |
| | | | | | | | | |
| | | | | | | | | |
| | | | | | | | | |
| | | | | | | | | |
| | | | | | | | | |
| | | | | | | | | |
| | | | | | | | | |
| | | | | | | | | |
| | | | | | | | | |



FWD

JB21010-P200

| REF. PART NO. NO. | | JB12 | | REMARKS |
|----------------------|---------------------|------|------|----------|
| 1 JB2-85930-09 | HYDRAULIC UNIT ASSY | 1 | | |
| 2 JB2–27275–00 | PLATE | 1 | | |
| 3 95812-06010 | BOLT, FLANGE | 3 | | |
| 4 95812-08012 | BOLT, FLANGE | 2 | | |
| | | | | |
| | | | | |
| | | | | |
| | | | | |
| | | | | |
| | | | | |
| | | | | |
| | | | | |
| | | | | |
| | | | | |
| | | | | |
| | | | | |
| | | | -++- | |
| | | | | |
| | | | | |
| | | | | |
| | | | | |
| | | | | |
| | | | | |
| | | | | |
| | | | | |
| | | | | |
| | | | | |
| | | | -++- | |
| | | | | |
| | | | | |
| | | | | <u> </u> |

FIG. 8 BRAKE 4

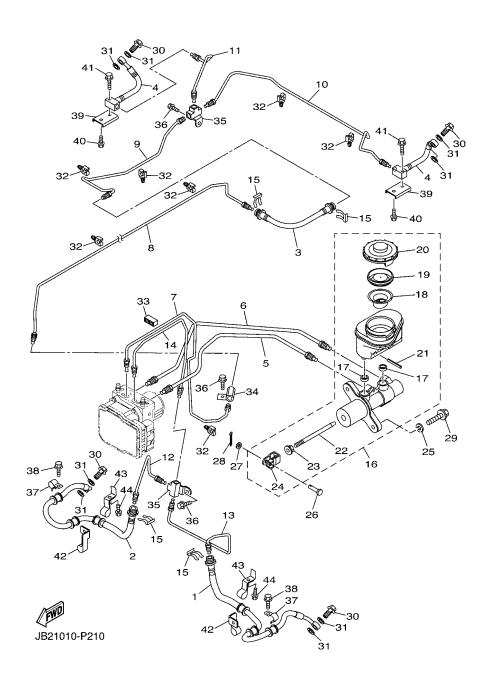


FIG. 9 FRONT MASTER CYLINDER

| REF. PART NO. | NO. DESCRIPTION | JB12 | REMARKS |
|------------------|----------------------|------|---------|
| 1 JB2-25872-00 | HOSE, BRAKE 1 | 1 | |
| 2 JB2-25873-00 | HOSE, BRAKE 2 | 1 | |
| 3 JB2-25874-00 | HOSE, BRAKE | 1 | |
| 4 JB2–2581J–00 | HOSE, BRAKE 4 | 2 | |
| 5 JB2-2588H-00 | PIPE, BRAKE 9 | 1 | |
| 6 JB2–2588J–00 | PIPE, BRAKE 10 | 1 | |
| 7 JB2-25871-00 | PIPE, BRAKE | 1 | |
| 8 JX2–25882–10 | PIPE, BRAKE 2 | 1 | |
| 9 JX3–25883–10 | PIPE, BRAKE 3 | 1 | |
| 10 JB2-2588A-00 | PIPE, BRAKE 4 | 1 | |
| 11 JB2–2588B–00 | PIPE, BRAKE 5 | 1 | |
| 12 JX2-2588C-10 | PIPE, BRAKE 6 | 1 | |
| 13 JY2-2588D-00 | PIPE, BRAKE 7 | 1 | |
| 14 JB2-2588E-00 | PIPE, BRAKE 8 | 1 | |
| 15 2GU-25866-0 |) CIRCLIP | 4 | |
| 16 JB2–2583T–00 | MASTER CYLINDER ASSY | 1 | |
| 17 JB2-26326-00 | .GROMMET | 2 | |
| 18 JB2-25896-00 | .PLATE, RESERVOIR | 1 | |
| 19 JB2-25816-00 | .SEAL, DUST | 1 | |
| 20 JB2-25852-00 | .CAP, RESERVOIR | 1 | |
| 21 JB2-25826-00 | .BOLT 3 | 1 | |
| 22 JB2-25880-00 | .PUSH ROD COMP. | 1 | |
| 23 JB2-27218-00 | .NUT | 1 | |
| 24 JB2-27222-00 | JOINT | 1 | |
| 25 92902-08100 | WASHER, SPRING | 2 | |
| 26 JB2-27229-00 | PIN, JOINT | 1 | |
| 27 90201-08088 | WASHER, PLATE | 1 | |

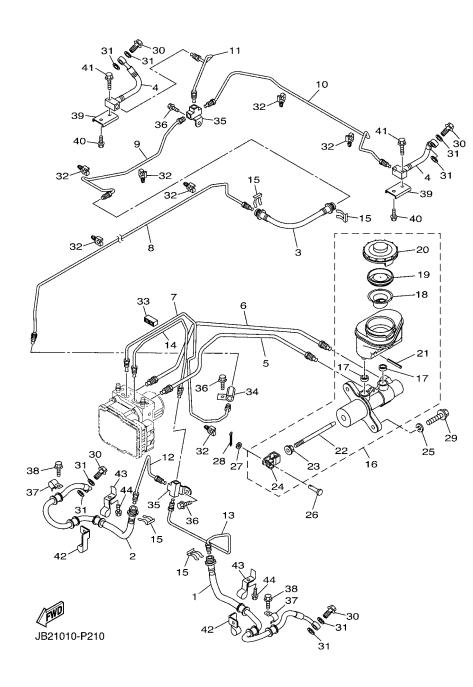
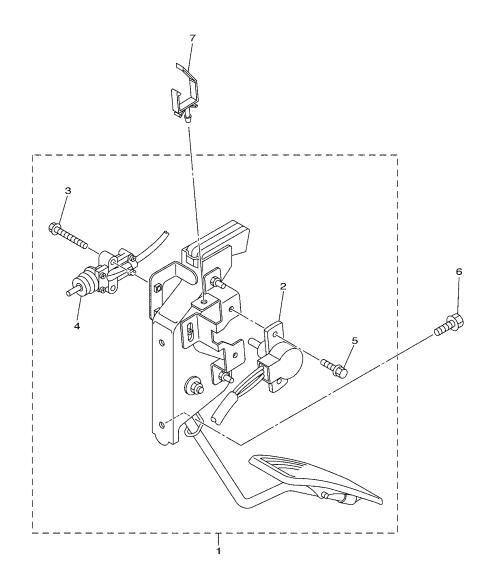


FIG. 9 FRONT MASTER CYLINDER

| REF. PART NO. | DESCRIPTION | JB12 | REMARKS |
|-----------------|----------------------|------|---------|
| 28 91490-25020 | PIN. COTTER | 1 | |
| 29 95812-08025 | BOLT, FLANGE | 2 | |
| 30 90401–10015 | BOLT, UNION | 4 | |
| 31 90201–10118 | WASHER, PLATE | 8 | |
| 32 5GM-81677-00 | CLAMP 1 | 6 | |
| 33 90464–04002 | CLAMP | 2 | |
| 34 JX2–25885–11 | JOINT | 1 | |
| 35 JX2-2582A-00 | JOINT | 2 | |
| 36 95022-06012 | BOLT, FLANGE | 3 | |
| 37 5KM-25875-00 | HOLDER, BRAKE HOSE 1 | 2 | |
| 38 95802–06012 | BOLT, FLANGE | 2 | |
| 39 JB2-25876-00 | HOLDER, BRAKE HOSE 2 | 2 | |
| 40 95802-06012 | BOLT, FLANGE | 2 | |
| 41 95802-06025 | BOLT, FLANGE | 2 | |
| 42 JX2–25887–00 | HOLDER, BRAKE HOSE | 2 | |
| 43 JX2–2587A–00 | HOLDER, BRAKE HOSE | 2 | |
| 44 90109-06302 | BOLT | 2 | |
| | | | |
| | | | |
| | | | |
| | | | |
| | | | |
| | | | |
| | | | |
| | | | |
| | | | |
| | | | |
| | | | |
| | | | |



FWD

JB21010-P220

FIG. 10 ACCELERATOR

| REF. PART NO. | DESCRIPTION | JB12 | | | | REMARKS |
|----------------|----------------------|------|---|--|------|---------|
| 1 JY2-27801-01 | ACCEL PEDAL ASSY | 1 | | | | |
| 2 JN9-85885-00 | .THROTTLE SENSORASSY | 1 | | | | |
| 3 90105–05331 | .BOLT, FLANGE | 2 | | | | |
| 4 JF7-82817-22 | .SWITCH | 1 | | | | |
| 5 97507–05512 | .BOLT, WITH WASHER | 2 | | | | |
| 6 95802–06012 | BOLT, FLANGE | 2 | + | | | |
| 7 90464–16021 | CLAMP | 1 | | | | |
| | | | | | | |
| | | | | | | |
| | | | | | | |
| | | | | | | |
| | | | | | | |
| | | | | | | |
| | | | | | | |
| | | | | | | |
| | | | ļ | | | |
| | | | | | | |
| | | | | | | |
| | | | | | | |
| | | | | | | |
| | | | | | | |
| | | | | | | |
| | | | | | | |
| | | | | | | |
| | | | | | | |
| | | | | | | |
| | | | + | | | |
| | | | | | | |
| | | | | | | |

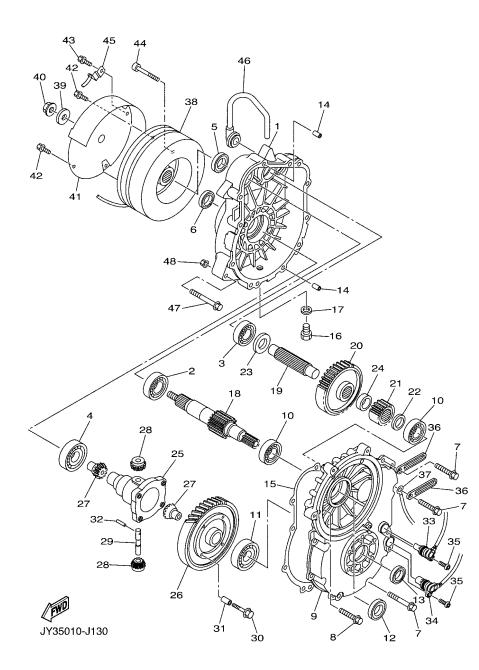


FIG. 11 TRANSAXLE

| 2 9 3 9 4 9 5 9 6 9 | JY3-46311-01 93306-20501 | CASE, TRANSMISSION 1 | | | | | |
|---------------------------------|-----------------------------|-------------------------|---|----|----|------|--|
| 3 9 4 9 5 9 6 9 | 93306–20501 | | | | | | |
| 4 9 5 9 6 9 | | BEARING | | | | | |
| 59 | 93306–20401 | BEARING | | | | | |
| 6 9 | 93306–00803 | BEARING | | | | | |
| | 93102–25017 | OIL SEAL | | | | | |
| 7 0 | 93102–25360 | OIL SEAL | | -+ | -+ | | |
| 1 3 | 95822-08040 | BOLT, FLANGE | 8 | 3 | | | |
| 8 9 | 95822-08050 | BOLT, FLANGE | 2 | 2 | | | |
| 9. | JY3–46312–10 | CASE, TRANSMISSION 2 | | | | | |
| 10 9 | 93306–20401 | BEARING | : | 2 | | | |
| 11 9 | 93306–00803 | BEARING | | -+ | -+ | | |
| 12 9 | 93102–20143 | OIL SEAL | | | | | |
| 13 9 | 93102–25360 | OIL SEAL | | | | | |
| 14 9 | 99530–12016 | PIN, DOWEL | | 2 | | | |
| 15 . | JX3–46319–00 | GASKET | | | | | |
| 16 9 | 90340–14036 | PLUG, STRAIGHT SCREW | | | | | |
| 17 9 | 90430–14043 | GASKET | | | | | |
| 18 . | JB3-46321-00 | SHAFT, INPUT | | | | | |
| 19 . | JB3-46351-00 | SHAFT, COUNTER | | | | | |
| 20 . | JB3-46361-00 | GEAR, COUNTER 1 | | | | | |
| 21 . | JB3–46362–00 | GEAR, COUNTER 2 | · | | | | |
| 22 9 | 90201–20032 | WASHER, PLATE | | | | | |
| 23 9 | 90201–20033 | WASHER, PLATE | | | | | |
| 24 9 | 90387–252M8 | COLLAR | | | | | |
| 25 J | JB2-46411-00 | CASE, DIFFERENTIAL | | | | | |
| 26 . | JB3–46421–00 | GEAR, RING | | | -+ | | |
| 27 J | JB2-46414-00 | GEAR, DIFFERENTIAL SIDE | : | 2 | | | |
| | | | | | | | |

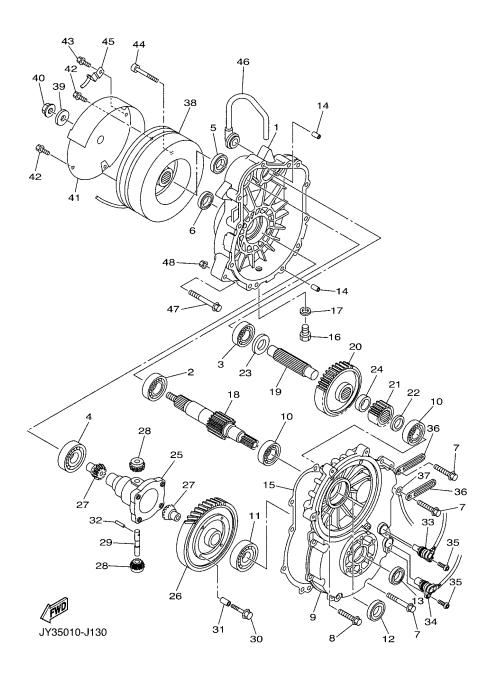


FIG. 11 TRANSAXLE

| REF NO | | DESCRIPTION | JB12 | | | REMARKS |
|-----------|--------------|-----------------------------|------|---|--------|---------|
| 28 | JB2-46415-00 | PINION, DIFFERENTIAL | 2 | | | |
| 29 | JB2-46417-00 | PIN, DIFFERENTIAL | 1 | | | |
| 30 | 90105–10348 | BOLT, FLANGE | 4 | | | |
| 31 | 99530–14016 | PIN, DOWEL | 2 | | | |
| 32 | 91609–40040 | PIN, SPRING | 1 | | | |
| 33 | JY3-86281-20 | SENSOR, SPEED | 1 | | | |
| 34 | JY3-86281-30 | SENSOR, SPEED | 1 | | | |
| 35 | 91312-06016 | BOLT, HEXAGON SOCKET HEAD | 2 | | | |
| 36 | 9046208007 | CLAMP | 2 | | | |
| 37 | JY3-82519-00 | WIRE, EARTH LEAD | 1 | | | |
| 38 | JX3-86290-00 | ELECTRO MAGNETIC BRAKE ASSY | 1 | | | |
| 39 | 90201–12195 | WASHER, PLATE | 1 | | | |
| 40 | 95602–12200 | NUT, SELF-LOCKING | 1 | | | |
| 41 | JX2-8234W-01 | COVER, CAP | 1 | | | |
| 42 | 95802-06010 | BOLT, FLANGE | 2 | | | |
| 43 | 90105–06452 | BOLT, FLANGE | 1 | | | |
| 44 | 91317–08045 | BOLT,HEX.SOCKET HEAD | 3 | | | |
| 45 | JY3-83688-00 | SENSOR ASSY | 1 | | | |
| 46 | JN3-47559-00 | CAP 2 | 1 | | | |
| 47 | 95812–08075 | BOLT, FLANGE | 1 | | | |
| 48 | 90179–08491 | NUT | 1 | | | |
| | | | | | | |
| | | | | | | |
| | | | | | | |
| | | | | | | |
| | | | | - | -+ | |
| | | | | | | |
| | | | | | | |
| | | | | | | |

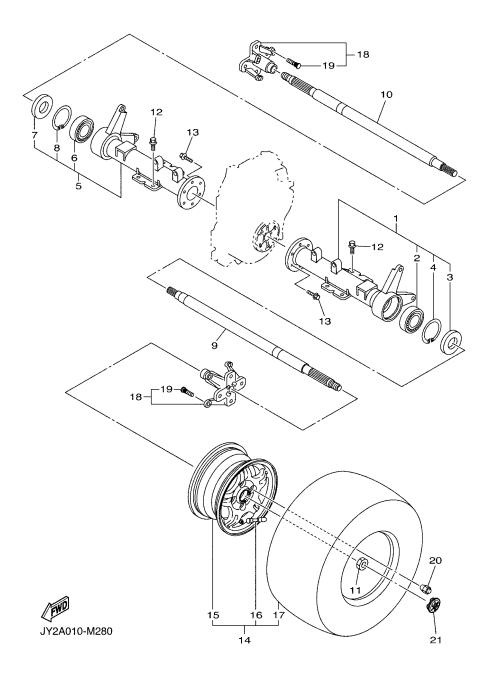


FIG. 12 REAR AXLE & WHEEL

| REI NO | | DESCRIPTION | JB12 | | | REMARKS |
|-----------|--------------|-------------------------------|------|-------|---|----------|
| 1 | JX2-46540-00 | REAR AXLE HOUSING COMP. | 1 | | | |
| 2 | 93306–30578 | .BEARING | 1 | | | |
| 3 | 93102–35109 | .OIL SEAL (SD-35-62-6 HS) | 1 | | | |
| 4 | 99009–62500 | .CIRCLIP | 1 | | | |
| 5 | JX2-46550-00 | REAR AXLE HOUSING COMP. 2 | 1 | | | |
| 6 | 93306–30578 | BEARING | 1 | | + | |
| 7 | 93102–35109 | .OIL SEAL (SD-35-62-6 HS) | 1 | | | |
| 8 | 99009–62500 | .CIRCLIP | 1 | | | |
| 9 | JY2-46511-00 | SHAFT, REAR AXLE 1 (L.H) | 1 | | | |
| 10 | JY2-46512-00 | SHAFT, REAR AXLE 2 (R.H) | 1 | | | |
| 11 | 90179–20016 | NUT | 2 | + | + | |
| 12 | 90101-10038 | BOLT | 8 | | | |
| 13 | 95812–10030 | BOLT, FLANGE | 12 | | | |
| 14 | JY2–25100–00 | AL WHEEL ASSY (190/50-12-4PR) | 2 | | | |
| 15 | JY8–25180–00 | .WHEEL COMP. (ALUMINIUM) | 1 | | | |
| 16 | 93900–00022 | .VALVE, RIM (TR413) | 1 | | + | TAIHEIYO |
| 17 | JX4–2510S–20 | .TIRE (190/50-12-4PR KENDA) | 1 | | | |
| 18 | JB2-25310-00 | HUB ASSY | 2 | | | |
| 19 | 90114–10019 | .BOLT, SERRATION | 4 | | | |
| 20 | 90179–10031 | NUT | 8 | | | |
| 21 | JY8–2512A–01 | CAP, WHEEL | 2 | | | |
| | | | | | | |
| | | | | | | |
| | | | | | | |
| | | | | | | |
| | | | | | + | |
| | | | | | | |
| | | | | | | |
| | | | | | 1 | |

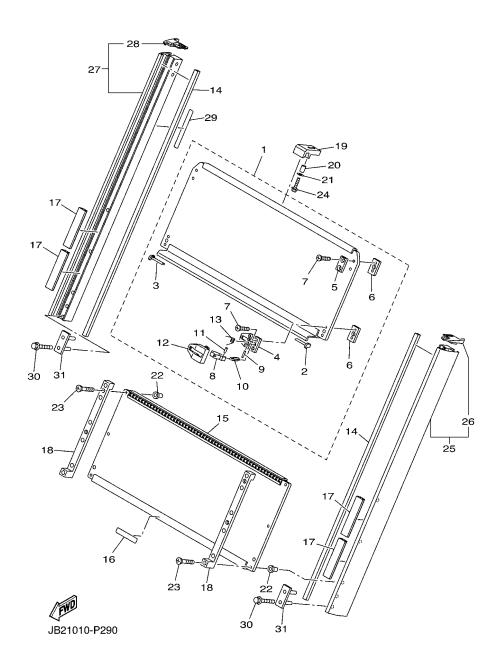


FIG. 13 WINDSHIELD(SPLIT TYPE)

| REF. NO. | PART NO. | DESCRIPTION | JB12 | REMARKS |
|-------------|------------|---------------------------|------|---------|
| 1 JB2 | -77201-02 | UPPER WINDSHIELD ASSY | 1 | |
| 2 JB2 | -77213-00 | .TRIM, UPPER | 1 | |
| 3 JB2 | -77214-00 | .TRIM, LOWER | 1 | |
| 4 JB2 | -77261-00 | .LINING, SHROUD 1 | 2 | |
| 5 JB2 | -77262-00 | .LINING, SHROUD 2 | 2 | |
| 6 JX4 | -77217-00 | .NUT, WIND SHIELD | 4 | |
| 7 987 | 80–06014 | .SCREW, FLAT HEAD | 8 | |
| 8 JY3 | -77223-00 | .FASTNER | 2 | |
| 9 916 | 90–20020 | .PIN, SPRING | 2 | |
| 10 JY2 | -77212-10 | .BOLT, WIND SHIELD | 2 | |
| 11 916 | 90–30012 | .PIN, SPRING | 2 | |
| 12 JY3 | -77263-01 | .LINING, SHROUD 3 | 2 | |
| 13 JY3 | -77174-00 | .SPRING 1 | 2 | |
| 14 JB2 | -77233-01 | TRIM, 7 | 2 | |
| 15 JB2 | -77202-02 | LOWER WINDSHIELD ASSY | 1 | |
| 16 JY4 | -77768-10 | LABEL, WARNING 8 | 1 | |
| 17 JB2 | -77283-00 | STRIPE 3 | 4 | |
| 18 JB2 | -77271-00 | DAMPER, NOISE 11 | 2 | |
| 19 JB2 | -77275-00 | DAMPER, NOISE 15 | 1 | |
| 20 903 | 87–06553 | COLLAR | 1 | |
| 21 902 | 01–06020 | WASHER, PLATE | 1 | |
| 22 901 | 79–06020 | NUT | 6 | |
| 23 987 | 80–06035 | SCREW, FLAT HEAD | 6 | |
| 24 958 | 80–06025 | BOLT, FLANGE | 1 | |
| 25 JB2 | 2-7830A-00 | ROOF SUPPORT ASSY 1 | 1 | |
| 26 JB2 | -7813F-00 | .COVER, SIDE PILLAR (L.H) | 1 | |
| 27 JB2 | -7830B-00 | ROOF SUPPORT ASSY 2 | 1 | |

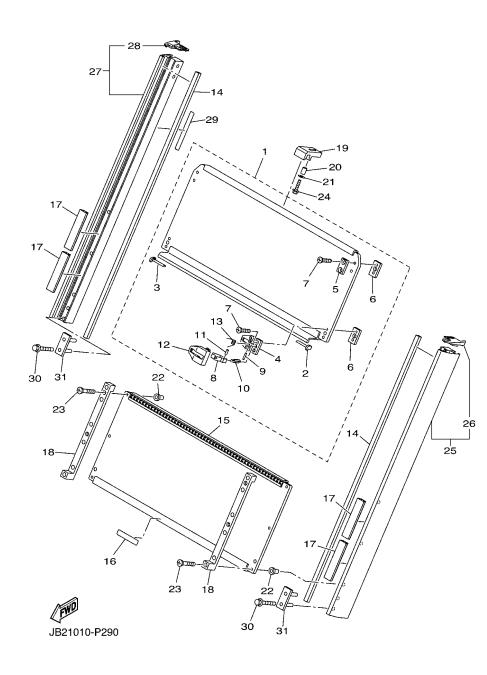


FIG. 13 WINDSHIELD(SPLIT TYPE)

| REF. PART NO. NO. | DESCRIPTION | JB12 | | | REMARKS |
|----------------------|-------------------------------|------|--|------|---------|
| 28 JB2-7813G-00 | .COVER, SIDE PILLAR (R.H) | 1 | | | |
| 29 JY2–7829A–20 | PLATE, CAUTION | 1 | | | |
| 30 95812-08055 | BOLT, FLANGE | 4 | | | |
| 31 JX4–7831L–00 | REINFORCEMENT, ROOF SUPPORT 1 | 2 | | | |
| | | | | | |
| | | | | | |
| | | | | | |
| | | | | | |
| | | | | | |
| | | | | | |
| | | | | | |
| | | | | | |
| | | | | | |
| | | | | | |
| | | | | | |
| | | | | | |
| | | | | | |
| | | | | | |
| | | | | | |
| | | | | | |
| | | | | | |
| | | | | | |
| | | | | | |
| | | | | | |
| | | | | | |
| | | | | | |
| | | | | | |

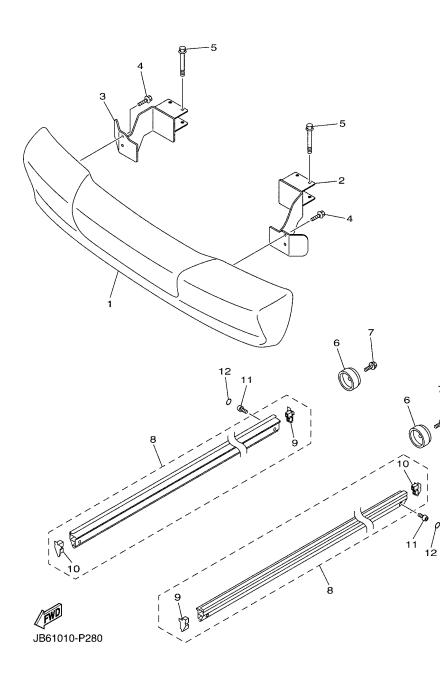
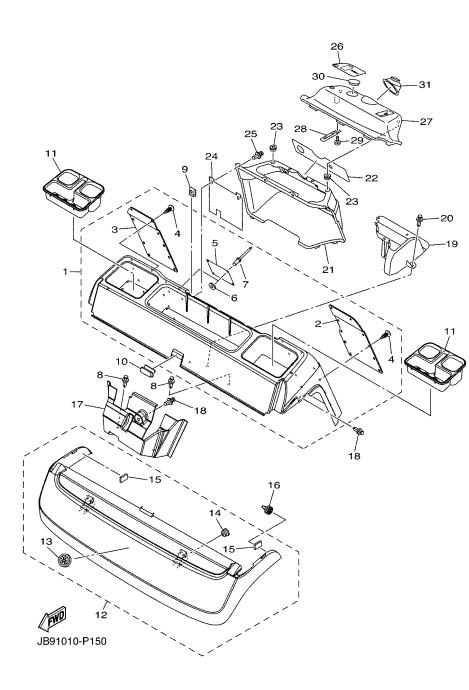


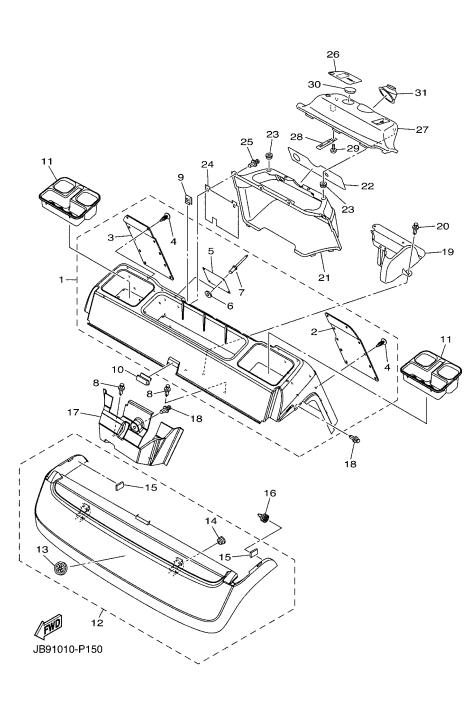
FIG. 14 BUMPER

| REF. NO. | PART NO. | DESCRIPTION | JB12 | | | REMARKS |
|-------------|-----------|--------------------------|------|---|------|---------|
| 1 JB2- | -7751000 | FRONT BUMPER COMP. | 1 | - | | |
| 2 JX4- | -78164–00 | STAY, FRONT BUMPER (L.H) | 1 | | | |
| 3 JX4- | -78165–00 | STAY, FRONT BUMPER (R.H) | 1 | | | |
| 4 9582 | 22-06012 | BOLT, FLANGE | 4 | | | |
| 5 9582 | 27–08065 | BOLT, FLANGE | 4 | | | |
| 6 JX4- | -77520–00 | BUMPER COMP 1 | 2 | + | | |
| 7 9502 | 22-08025 | BOLT, FLANGE | 2 | | | |
| 8 JB2- | -78180–00 | SIDE SILL PLATE ASSY | 2 | | | |
| 9 JX4- | -7818E-00 | .CAP, PROTECTOR END 1 | 1 | | | |
| 10 JX4- | -7818F–00 | .CAP, PROTECTOR END 2 | 1 | | | |
| 11 9011 | 1–08027 | BOLT,HEX. SOCKET BUTTON | 4 | + | | |
| 12 JF7- | -77563–00 | COVER, 3 | 4 | | | |
| | | | | | | |
| | | | | | | |
| | | | | + | | |
| | | | | | | |
| | | | | | | |
| | | | | | | |
| | | | | | | |
| | | | | | | |
| | | | | | | |
| | | | | | | |
| | | | | | | |
| | | | | | | |
| | | | | | | |
| | | | | | | |
| | | | | | | |



| FIG. 15 B | ODY |
|-----------|-----|
|-----------|-----|

| REF. NO. | PART NO. | DESCRIPTION | JB12 | | REMARKS |
|-------------|-------------|-----------------------------|------|--------------|--------------|
| 1 JB | 35–78100–00 | BODY SHELL PANEL ASSY | 1 | | |
| 2 JB | 32-78243-00 | .MAT, REAR BODY SIDE (LH) | 1 | | |
| 3 JB | 32-78244-00 | .MAT, REAR BODY SIDE (RH) | 1 | | |
| 4 90 | 269–07064 | .RIVET | 20 | | |
| 5 JY | (2–78298–30 | .PLATE, CAUTION 2 | 1 | | |
| 690 | 0201–03313 | .WASHER, PLATE | 4 | ++ | |
| 790 | 267–32004 | .RIVET, BLIND | 4 | | |
| 8 90 | 269–10005 | RIVET | 4 | | |
| 9 JX | (4–7814H–00 | HOOK, BODY LOCK | 4 | | |
| 10 JY | /2–78328–20 | SPACER 1 | 1 | | |
| 11 JX | (4–7835E–00 | HOLDER, BEVERAGE | 2 | ++ | |
| 12 JX | (4–78101–00 | BODY SHELL PANEL SUB-ASSY 1 | 1 | | UR FOR RW |
| JX | (4–78101–60 | BODY SHELL PANEL SUB-ASSY 1 | 1 | | UR FOR DNGM3 |
| JX | (4–78101–20 | BODY SHELL PANEL SUB-ASSY 1 | 1 | | UR FOR DRMD |
| JX | (4–78101–30 | BODY SHELL PANEL SUB-ASSY 1 | 1 | | UR FOR DPBMC |
| JX | (4–78101–10 | BODY SHELL PANEL SUB-ASSY 1 | 1 | + | UR FOR VDGS1 |
| 13 8A | AC-2414B-01 | .EMBLEM | 1 | | |
| 14 90 |)480–13398 | .GROMMET | 2 | | |
| 15 JX | (4–77188–00 | .STOPPER | 2 | | |
| 16 JX | (4–77157–00 | PIN, HINGE | 2 | | |
| 17 JY | /2–78113–00 | PANEL, SIDE | 1 | | |
| 18 90 | 269–10005 | RIVET | 3 | | |
| 19 JB | 32–27411–00 | FOOTREST 1 | 1 | | |
| 20 90 | 269–10005 | RIVET | 2 | | |
| 21 JB | 32-77711-00 | PANEL, INSTRUMENT | 1 | | |
| 22 JB | 35–77741–00 | INDICATOR 1 | 1 | <u> </u> | |
| 23 90 |)480–13567 | GROMMET | 2 | | |



| REF. P NO. P | ART NO. | DESCRIPTION | JB12 | | | REMARKS |
|-----------------|---------|----------------|--------|---|---|---------|
| 24 JX2–781 | 181–00 | PLATE 1 | 1 | | | |
| 25 90269–1 | 0005 | RIVET | 4 | | | |
| 26 JB9–777 | 742–00 | INDICATOR 2 | 1 | | | |
| 27 JB3–781 | 139–00 | CAP, END | 1 | | | |
| 28 90462-0 | 5059 | CLAMP | 2 | | | |
| 29 97702-5 | 50014 | SCREW, TAPPING | 2 | | | |
| 30 JB6–781 | 11V-00 | PROTECTOR 1 | 1 | | | |
| 31 JX4–782 | 273–00 | COVER, HOLE | 1 | | | |
| | | | | | | |
| | | | | | | |
| | | | | | | |
| | | | | | | |
| | | | | | | |
| | | | | | | |
| | | | | | | |
| | | | | | | |
| | | | | | | |
| | | | | | | |
| | | | | | | |
| | | | | | | |
| | | | | | | |
| | | | | | | |
| | | | | | | |
| | | | | | | |
| | | | | | | |
| | | | | | | |
| | | | +- | + | † | |
| | | | | | | |
| | | | | | | |

FIG. 15 BODY

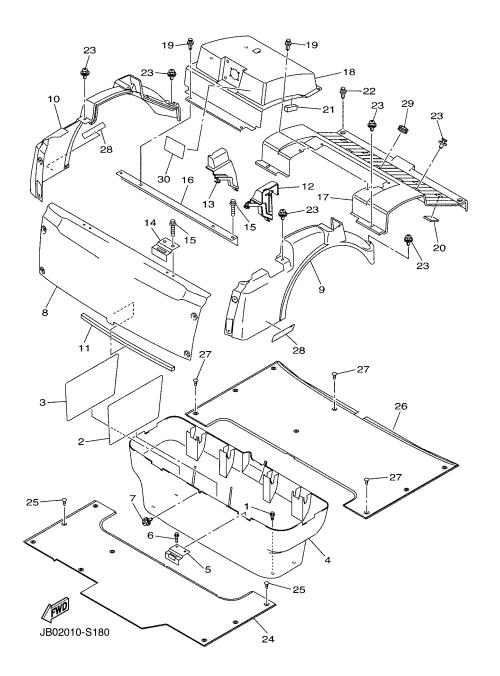
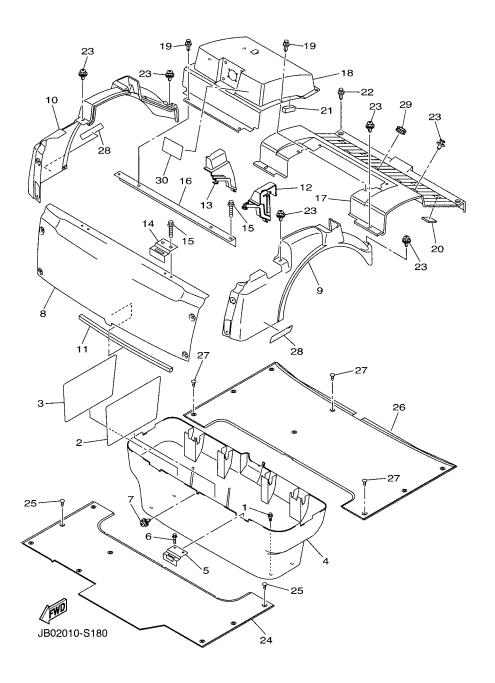


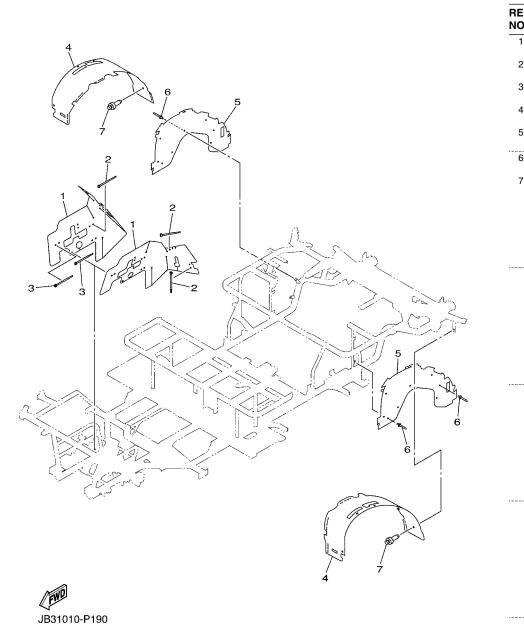
FIG. 16 BODY 2

| REF. NO. | PART NO. | DESCRIPTION | JB12 | | REMARKS |
|-------------|-----------|--------------------------|------|----|--------------|
| 1 9010 | 09–06212 | BOLT | 4 | | |
| 2 JY2- | -78117-00 | PLATE 1 | 1 | | |
| 3 JY2- | -78118-00 | PLATE 2 | 1 | | |
| 4 JB3- | -78141-00 | PANEL, INTERMEDIATE BODY | 1 | | |
| 5 JY2- | -78427-00 | HINGE, SEAT 2 | 2 | | |
| 6 9580 | 02–06030 | BOLT, FLANGE | 4 | ++ | |
| 7 9026 | 69–07010 | RIVET | 1 | | |
| 8 JY2- | -78142-00 | PANEL, REAR BODY | 1 | | |
| 9 JB3- | -78130-00 | SHELL SIDE PANEL ASSY 1 | 1 | | UR FOR RW |
| JB3- | -78130-60 | SHELL SIDE PANEL ASSY 1 | 1 | | UR FOR DNGM3 |
| JB3- | -78130-20 | SHELL SIDE PANEL ASSY 1 | 1 | ++ | UR FOR DRMD |
| JB3- | -78130-30 | SHELL SIDE PANEL ASSY 1 | 1 | | UR FOR DPBMC |
| JB3- | -78130-10 | SHELL SIDE PANEL ASSY 1 | 1 | | UR FOR VDGS1 |
| 10 JB3- | -78140-00 | SHELL SIDE PANEL ASSY 2 | 1 | | UR FOR RW |
| JB3- | -78140-60 | SHELL SIDE PANEL ASSY 2 | 1 | | UR FOR DNGM3 |
| JB3- | -78140-20 | SHELL SIDE PANEL ASSY 2 | 1 | | |
| JB3- | -78140-30 | SHELL SIDE PANEL ASSY 2 | 1 | | UR FOR DPBMC |
| JB3- | -78140-10 | SHELL SIDE PANEL ASSY 2 | 1 | | UR FOR VDGS1 |
| 11 JY3- | -78329-00 | SPACER 2 | 1 | | |
| 12 JX4- | -7832H-00 | GROMMET, ROOF SUPPORT 3 | 1 | | |
| 13 JX4- | –7833H–00 | GROMMET, ROOF SUPPORT 4 | 1 | | |
| 14 JX4- | -78427-00 | HINGE, SEAT 2 | 2 | | |
| 15 9580 | 02–06040 | BOLT, FLANGE | 6 | | |
| 16 JX4- | -2254R-01 | SUPPORT, BODY MOUNTING | 1 | | |
| 17 JY3- | -78150-10 | INSPECTION LID ASSY | 1 | | |
| 18 JY3- | -7813H-00 | COVER, VENTILATOR | 1 | ++ | -++ |
| 19 9026 | 69–10005 | RIVET | 6 | | |



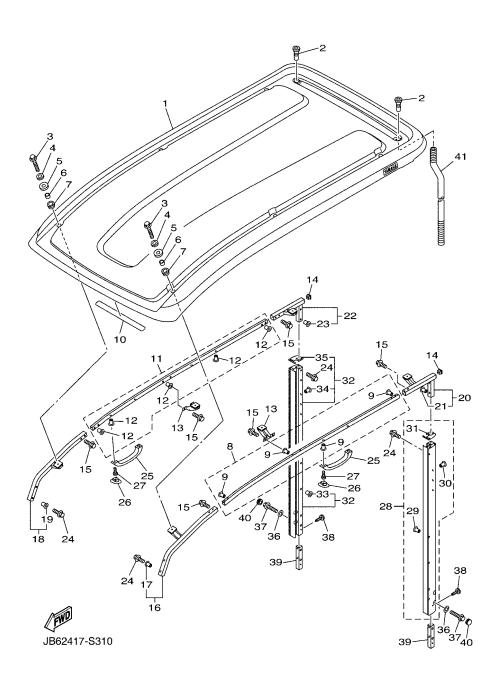
| FIG. 16 | BODY 2 |
|---------|--------|
|---------|--------|

| REF. PART NO. NO. | DESCRIPTION | 181. 1212 | | | | REMARKS |
|----------------------|-------------------|--------------|----|---|------|---------|
| 20 JX4-7814E-00 | SEAL, BODY SIDE 1 | 4 | | | | |
| 21 JY3-78305-00 | DAMPER | 1 | | | | |
| 22 90269–10005 | RIVET | 2 | 2 | | | |
| 23 90269–07010 | RIVET | 16 | 3 | | | |
| 24 JB2-78231-00 | MAT, MAIN FLOOR 1 | 1 | | | | |
| 25 90269–07064 | RIVET | g | , | | | |
| 26 JB2-78241-00 | MAT, REAR FLOOR | 1 | | | | |
| 27 90269–07064 | RIVET | 8 | 3 | | | |
| 28 JB8–77142–00 | EMBLEM 2 | 3 | 3 | | | |
| 29 90338–15004 | PLUG | 1 | | | | |
| 30 JT2-77766-22 | LABEL, WARNING 6 | | -+ | | | |
| | | | | | | |
| | | | | | | |
| | | | | | | |
| | | | | | | |
| | | | | ļ | | |
| | | | | | | |
| | | | | | | |
| | | | | | | |
| | | | | | | |
| | | | | | | |
| | | | -+ | | | |
| | | | | | | |
| | | | | | | |
| | | | | | | |
| | | | | | | |
| | | | | ļ | | |
| | | | | | | |
| | | | | | | |
| | | | | | | |



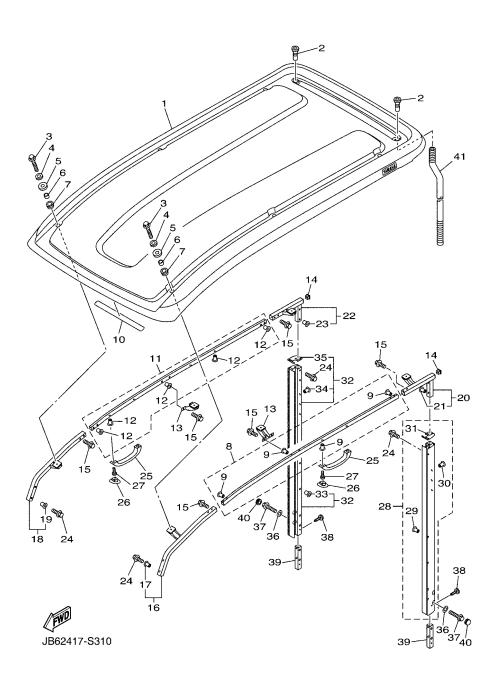
| IEF. F | PART NO. | DESCRIPTION | JB12 | | | REMARKS |
|-----------|----------|----------------------|------|------|------|---------|
| 1 JB2–78 | 187–00 | FLAP, FRONT FENDER | 2 | | | |
| 2 90465- | 13152 | CLAMP | 8 | | | |
| 3 90465- | 13275 | CLAMP | 4 | | | |
| 4 JB2–78 | 191–00 | PANEL, REAR FENDER 1 | 2 | | | |
| 5 JB2–78 | 192–00 | PANEL, REAR FENDER 2 | 2 | | | |
| 6 90267-4 | 48101 | RIVET, BLIND | 18 | | | |
| 7 90269- | 10005 | RIVET | 4 | | | |
| | | | | | | |
| | | | | | | |
| | | | | | | |
| | | | | | | |
| | | | | | | |
| | | | | | | |
| | | | | | | |
| | | | | | | |
| | | | | | | |
| | | | | | | |
| | | | | | | |
| | | | | | | |
| | | | | | | |
| | | | | | | |
| | | | | | | |
| | | | | | | |
| | | | | | | |
| | | | | | | |
| | | | | | | |
| | | | | | | |
| | | | | | | |
| | | | | | | |
| | | | | | | |

FIG. 17 BODY FITTING

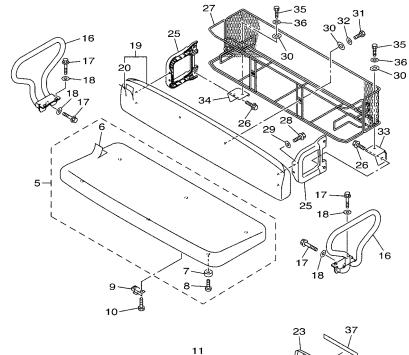


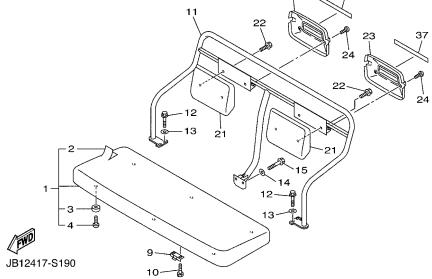
| REF. NO. | PART NO. | DESCRIPTION | JB12 | | REMARKS |
|-------------|-----------|-------------------------|------|--------------|---------|
| 1 JB2 | -78314-00 | COVER, SUN ROOF | 1 | | |
| 2 JX4 | -7832F-00 | GROMMET, ROOF SUPPORT 1 | 2 | | |
| 3 958 | 80–06030 | BOLT, FLANGE | 6 | | |
| 4 902 | 01–06115 | WASHER, PLATE | 6 | | |
| 5 902 | 01–06116 | WASHER, PLATE | 6 | | |
| 6 903 | 87–15019 | COLLAR | 6 | + | |
| 7 904 | 80–25004 | GROMMET | 6 | | |
| 8 JB2 | -78392-00 | MEMBER, ROOF FRAME | 1 | | |
| 9 901 | 79–06636 | .NUT | 8 | | |
| 10 JB5 | -78299-00 | PLATE, CAUTION | 1 | | |
| 11 JB2 | -78393-00 | MEMBER, ROOF FRAME 2 | 1 | + | |
| 12 901 | 79–06636 | .NUT | 10 | | |
| 13 JB2 | –7833K–10 | BRACKET, ROOF REAR | 2 | | |
| 14 JX7 | –7836H–00 | CAP, BAG SUPPORT | 2 | | |
| 15 958 | 80–06016 | BOLT, FLANGE | 12 | | |
| 16 JB3 | -7830E-00 | SUNROOF PIPE ASSY 1 | 1 | + | |
| 17 901 | 79–06021 | .NUT | 2 | | |
| 18 JB3 | -7830E-10 | SUNROOF PIPE ASSY 1 | 1 | | |
| 19 901 | 79–06021 | .NUT | 2 | | |
| 20 JB3 | -7830F-00 | SUNROOF PIPE ASSY 2 | 1 | | |
| 21 901 | 79–06021 | .NUT | 2 | + | |
| 22 JB3 | -7830F-10 | SUNROOF PIPE ASSY 2 | 1 | | |
| 23 901 | 79–06021 | .NUT | 2 | | |
| 24 958 | 80–06020 | BOLT, FLANGE | 8 | | |
| 25 JF7- | -78214-00 | GRIP, HAND | 3 | | |
| 26 J50- | -78274-10 | COVER, HOLE 2 | | <u> </u> | ···· |
| | 57–06068 | SCREW, PAN HEAD | 6 | | |

FIG. 18 SUN ROOF



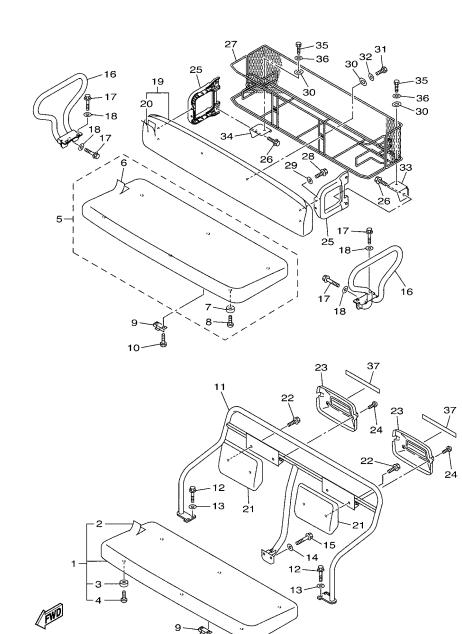
| REF. NO. | PART NO. | DESCRIPTION | JB12 | | | REMARKS |
|-------------|------------|-------------------------------|------|--------------|--|---------|
| 28 JB | 2-7830C-00 | ROOF SUPPORT ASSY 3 | 1 | | | |
| 29 90 | 179–08689 | .NUT | 2 | | | |
| 30 90 | 179–06059 | .NUT | 3 | | | |
| 31 JB | 2-7817F-00 | .COVER, REAR PILLER (L.H) | 1 | | | |
| 32 JB | 2-7830D-00 | ROOF SUPPORT ASSY 4 | 1 | | | |
| 33 90 | 179–08689 | .NUT | 2 | + | | |
| 34 90 | 179–06059 | .NUT | 3 | | | |
| 35 JB | 2-7817G-00 | .COVER, REAR PILLER (R.H) | 1 | | | |
| 36 90 | 201–08730 | WASHER, PLATE | 4 | | | |
| 37 95 | 812–08055 | BOLT, FLANGE | 4 | | | |
| 38 90 | 269–06003 | RIVET | 2 | + | | |
| 39 JB | 2-7831N-00 | REINFORCEMENT, ROOF SUPPORT 3 | 2 | | | |
| 40 90 | 338–24204 | PLUG | 2 | | | |
| 41 JX | 4–78334–01 | HOSE | 2 | | | |
| | | | | | | |
| | | | | <u> </u> | | |
| | | | | | | |
| | | | | | | |
| | | | | | | |
| | | | | | | |
| | | | | <u> </u> | | |
| | | | | | | |
| | | | | | | |
| | | | | | | |
| | | | | | | |
| | | | | <u> </u> | | |
| | | | | | | |
| | | | | | | |
| | | | | | | |





| REF NO. | PARLNO. | DESCRIPTION | JB12 | | | | REMARKS |
|------------|--------------|--------------------------|------|----------|---|---|---------|
| 1 | JB6-78410-61 | SEAT ASSY | 1 | | | | |
| 2 | JB6-78405-60 | .COVER, SEAT | 1 | | | | |
| 3 | JF7-78433-00 | .DAMPER, SEAT SUPPORT | 6 | | | | |
| 4 | 97702–50016 | .SCREW, TAPPING | 6 | | | | |
| 5 | JB9-78420-10 | SEAT ASSY 2 | 1 | | | | |
| 6 | JB6-78404-50 | .COVER,SEAT | 1 | † | + | + | |
| 7 | JF7-78433-00 | .DAMPER, SEAT SUPPORT | 6 | | | | |
| 8 | 97702–50016 | .SCREW, TAPPING | 6 | | | | |
| 9 | JR7-78426-00 | HINGE, SEAT 1 | 4 | | | | |
| 10 | 97022–06025 | BOLT, HEXAGON | 8 | | | | |
| 11 | JY6–78423–10 | SUPPORT, SEAT BACK | 1 | + | + | + | |
| 12 | 9010508096 | BOLT, FLANGE | 4 | | | | |
| 13 | 90201–08730 | WASHER, PLATE | 4 | | | | |
| 14 | 92902-08200 | WASHER | 2 | | | | |
| 15 | 90105–08198 | BOLT, FLANGE | 2 | | | | |
| 16 | JB2-78361-50 | ARM REST 1 | 2 | + | + | + | |
| 17 | 9010508096 | BOLT, FLANGE | 6 | | | | |
| 18 | 90201–08730 | WASHER, PLATE | 6 | | | | |
| 19 | JX4–78407–20 | REAR SEAT SUB-ASSY, BACK | 1 | | | | |
| 20 | JX4–78418–20 | .COVER, SEAT | 1 | | | | |
| 21 | JX4–78402–20 | SEAT SUB ASSY, BACK | 2 | <u> </u> | + | + | |
| 22 | 95802-06016 | BOLT, FLANGE | 4 | | | | |
| 23 | JB6–78413–00 | COVER, SEAT BACK | 2 | | | | |
| 24 | 98980-06012 | SCREW, BIND | 4 | | | | |
| 25 | JY2-78484-00 | SUPPORT, SEAT 1 | 2 | | | | |
| 26 | 95880–08025 | BOLT, FLANGE | 4 | + | + | + | |
| 27 | JY2-7810M-00 | REAR STORAGE BOX COMP. | 1 | | | | |

FIG. 19 SEAT



JB12417-S190

| FIG. 19 SEAT | | | | |
|-----------------|---------------|------|--|--|
| REF. PART NO. | DESCRIPTION | JB12 | | |
| 28 95880-06020 | BOLT, FLANGE | 4 | | |
| 29 90201-06020 | WASHER, PLATE | 4 | | |
| 30 JY2-78478-00 | WASHER, PLATE | 4 | | |

REMARKS

2

2

1

1

2

2

2

31 97080-06020

32 90201-06049

33 JX4-7842F-00

34 JX4–7842G–00

35 97080-06016

36 90201-06049

37 JX4–78297–01

BOLT

BOLT

WASHER, PLATE

SUPORT, SEAT (L.H)

SUPORT, SEAT (R.H)

WASHER, PLATE

PLATE, CAUTION 1

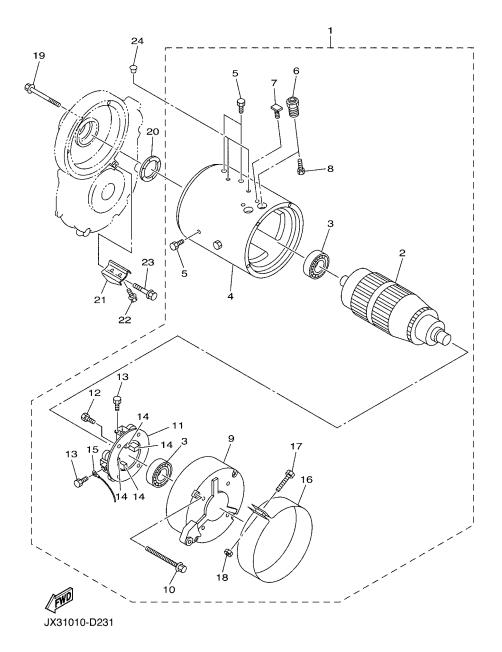


FIG. 20 ELECTRIC MOTOR

| REF. P. NO. | ART NO. | DESCRIPTION | JB12 | | | REMARKS |
|----------------|---------|--------------------------|------|----|---|---------|
| 1 JY8–818 | 90–02 | MOTOR ASSY | 1 | | | |
| 2 JT2–811 | 50–00 | ARMATURE ASSY | 1 | | | |
| 3 JT2–811 | 57–00 | .BEARING 1 | 2 | | | |
| 4 JX3–811 | 60–00 | .FIELD COIL ASSY | 1 | | | |
| 5 JT2–811 | 52–00 | .BOLT | 8 | | | |
| 6 JT2–833 | 25–00 | .BOLT, STUD | 4 | ++ | | |
| 7 JT2–811 | 35–00 | .SCREW, STATOR | 4 | | | |
| 8 JT2–812 | 52–00 | .BOLT | 4 | | | |
| 9 JX3–818 | 22–00 | .BRACKET, STARTING MOTOR | 1 | | | |
| 10 JT2-813 | 52–00 | .BOLT | 4 | | | |
| 11 JT2-818 | 4J–00 | .HOLDER, BRUSH | 1 | ¦† | + | |
| 12 JT2-814 | 52–00 | .BOLT | 4 | | | |
| 13 JT2–816 | 52–00 | .BOLT | 4 | | | |
| 14 JT2–818 | 11–00 | .BRUSH 1 | 4 | | | |
| 15 JT2–812 | 18–00 | TERMINAL | 2 | | | |
| 16 JY8–811 | 29–00 | .COVER, BRUSH | 1 | + | | |
| 17 JT2–815 | 52–00 | .BOLT | 1 | | | |
| 18 JT2–813 | 53–00 | .NUT | 1 | | | |
| 19 95812–0 | 6050 | BOLT, FLANGE | 3 | | | |
| 20 90206–3 | 8001 | WASHER, WAVE | 1 | | | |
| 21 JX3–818 | 23–00 | STAY, STARTING MOTOR | 1 | | | |
| 22 95822–0 | 8014 | BOLT, FLANGE | 2 | | | |
| 23 95812–0 | 8035 | BOLT, FLANGE | 1 | | | |
| 24 90338–0 | 8174 | PLUG | 2 | | | |
| | | | | | | |
| | | | | | | |
| | | | | | | |
| | | | | | | |

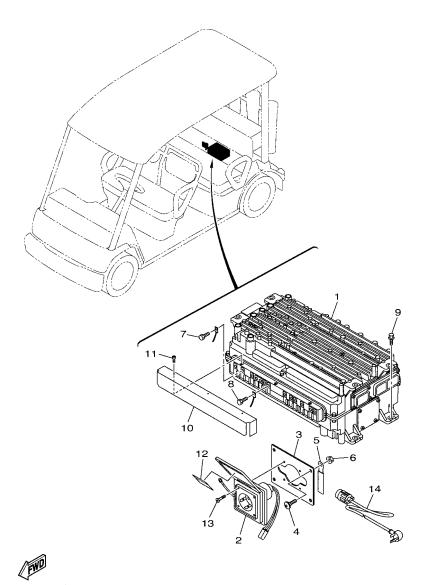


FIG. 21 CONTROL UNIT

| REI NO | PARI NO. | DESCRIPTION | JB12 | | | | REMARKS |
|-----------|--------------|-------------------|------|----------|---|------|---------|
| | JB4-8A210-L0 | CONTROL UNIT | 1 | | | | |
| 2 | JY3-87214-00 | RECEPTACLE COMP. | 1 | | | | |
| 3 | JY3-86182-00 | STAY, RECEPTACLE | 1 | | | | |
| 4 | 90150-06015 | SCREW, ROUND HEAD | 4 | | | | |
| 5 | 90462-06007 | CLAMP | 1 | | | | |
| 6 | 95602–06200 | NUT, SELF-LOCKING | 1 | + | | | |
| 7 | 95022-06012 | BOLT, FLANGE | 7 | | | | |
| 8 | 97022-05012 | BOLT, HEXAGON | 6 | | | | |
| 9 | 95822-06016 | BOLT, FLANGE | 4 | | | | |
| 10 | JY3-86514-00 | COVER, CONTROL | 1 | | | | |
| 11 | 97707–30110 | SCREW, TAPPING | 2 | <u>+</u> | | | |
| 12 | JT2-88109-20 | LABEL, CAUTION | 1 | | | | |
| 13 | 98780-04025 | SCREW, FLAT HEAD | 4 | | | | |
| 14 | JB9-81962-00 | CORD COMP. | 1 | | | | |
| | | | | | | | |
| | | | | <u>+</u> | | | |
| | | | | | | | |
| | | | | | | | |
| | | | | | | | |
| | | | | | | | |
| | | | | + | | | |
| | | | | | | | |
| | | | | | | | |
| | | | | | | | |
| | | | | | | | |
| | | | | + | | | |
| | | | | | | | |
| | | | | | | | |
| | | | | - | L | | 1 |



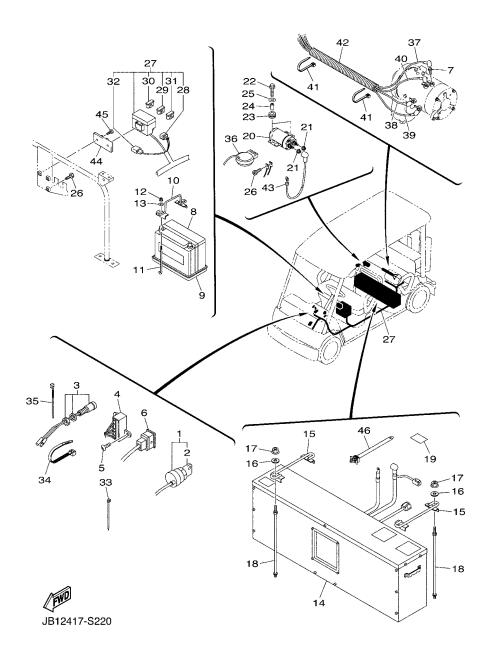


FIG. 22 ELECTRICAL 1

| REF. NO. | PART NO. | DESCRIPTION | JB12 | | | REMARKS |
|-------------|-----------|--------------------------------|------|--------|----------|---------|
| 1 JX6 | -82510-00 | MAIN SWITCH ASSY | 1 | | | |
| 2 J44- | -82511-00 | .KEY, MAIN SWITCH | 1 | | | |
| 3 JB2- | -81977-10 | BULB, PILOT LIGHT (RED) | 1 | | | |
| 4 JX3 | -8350C-00 | ENERGY GAUGE ASSY | 1 | | | |
| 5 9770 | 02–50014 | SCREW, TAPPING | 2 | | | |
| 6 JB3 | –82617–K0 | SWITCH | 1 | | | |
| 7 958 | 02–08014 | BOLT, FLANGE | 4 | | | |
| 8 * | | BATTERY ASSY (50B24L) | 1 | | | LM |
| 9 JT2- | -82123-00 | SEAT, BATTERY | 1 | | | |
| 10 JY3 | -8213F-00 | PLATE, BATTERY FITTING 3 | 1 | | | |
| 11 JH2 | -82133-00 | SCREW, FITTING | 2 | -+ | ++ | |
| 12 9018 | 85–06153 | NUT, SELF-LOCKING | 2 | | | |
| 13 902 | 01–06072 | WASHER, PLATE | 2 | | | |
| 14 * | | LITHIUM BATTERY (LG 74.6V/74AH | 1 | | | LM |
| 15 JB8 | -8213F-L0 | PLATE, BATTERY FITTING 3 | 2 | | | |
| 16 902 | 01–08050 | WASHER, PLATE | 4 | | <u> </u> | |
| 17 957 | 02–08500 | NUT, FLANGE | 4 | | | |
| 18 JB8- | -82133-L0 | SCREW, FITTING | 4 | | | |
| 19 JX5 | -78297-11 | PLATE, CAUTION 1 | 1 | | | |
| 20 JT2- | -8195001 | RELAY ASSY (YZ46C-1) | 1 | | | |
| 21 957 | 02–08500 | NUT, FLANGE | 2 | -+ | ++ | |
| 22 9580 | 02–06020 | BOLT, FLANGE | 2 | | | |
| 23 9048 | 80–16278 | GROMMET | 2 | | | |
| 24 903 | 87–0600V | COLLAR | 2 | | | |
| 25 902 | 01–06085 | WASHER, PLATE | 2 | | | |
| 26 901 | 53–06034 | SCREW, HEXAGON | 2 | -+ | <u> </u> | |
| 27 JB1- | -82590-00 | WIRE HARNESS ASSY | 1 | | | |

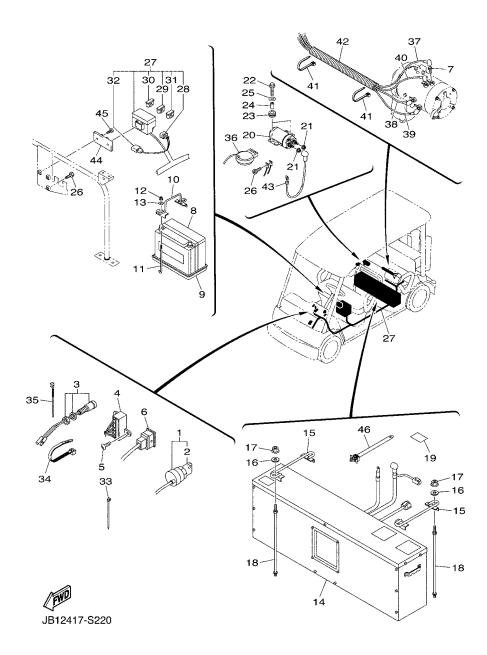


FIG. 22 ELECTRICAL 1

| REF. NO. | PART NO. | DESCRIPTION | JB12 | | | REMARKS |
|-------------|------------|--------------------------------|------|--------|---|---------|
| 28 JN2 | -8198001 | .DIODE ASSY | 1 | | | |
| 29 5JJ- | -82151-10 | .FUSE (15A-BL) | 2 | | | |
| 30 5JJ- | -82151-20 | .FUSE (20A-BL) | 3 | | | |
| 31 5JJ- | -82151-40 | .FUSE (4A-BL) | 3 | | | |
| 32 4FM | 1-82151-00 | .FUSE (30A) | 1 | | | |
| 33 904 | 65–13152 | CLAMP | 4 | | + | |
| 34 904 | 65–13275 | CLAMP | 5 | | | |
| 35 904 | 65–12356 | CLAMP | 1 | | | |
| 36 JN3 | -83383-10 | BUZZER | 1 | | | |
| 37 JY8 | -82211-00 | WIRE, LEAD | 1 | | | А |
| 38 JY8 | -82212-00 | WIRE, HIGH VOLTAGE LEAD 2 | 1 | -+ | | В |
| 39 JY8 | -82213-00 | WIRE, HIGH VOLTAGE LEAD 3 | 1 | | | с |
| 40 JY8 | -82214-00 | WIRE, HIGH VOLTAGE LEAD 4 | 1 | | | D |
| 41 904 | 65–13152 | CLAMP | 2 | | | |
| 42 904 | 47–25004 | TUBE | 1 | | | |
| 43 JY3 | -82221-00 | WIRE, HIGH VOLTAGE PLUS LEAD 1 | 1 | | | |
| 44 JT1 | -83614-00 | BRACKET | 1 | | | |
| 45 989 | 02–06014 | SCREW, BIND | 2 | | | |
| 46 904 | 64–50001 | CLAMP | 2 | | | |
| | | | | | | |
| | | | | | + | |
| | | | | | | |
| | | | | | | |
| | | | | | | |
| | | | | | | |
| | | | | -+ | | |
| | | | | | | |
| | | | | | | |

NUMERICAL INDEX

| PART NO. | REF. NO. | PART NO. | REF. NO. | PART NO. | REF. NO. | PART NO. | REF. NO. | PART NO. | REF. NO. | PART NO. | REF. NO. | |
|---------------|-------------|---------------|-------------|---------------|-------------|--------------|-------------|--------------|-------------|--------------|-------------------|--|
| JB8-22110-00 | 1 - 1 | JR7-23894-00 | 4 - 23 | JX2-2588C-10 | 9 - 12 | JY3–46311–01 | 11 - 1 | JX4–78101–30 | 15 – 12 | JY2-7829A-20 | 13 - 29 | |
| JX4-22123-00 | 1 - 10 | 8AC-2414B-01 | 15 - 13 | JY2-2588D-00 | 9 - 13 | JY3-46312-10 | 11 - 9 | JX4-78101-60 | 15 - 12 | JY3-78305-00 | 16 - 21 | |
| JX4-22124-00 | 1 - 3 | JR7-2467K-00 | 4 - 21 | JY2-2588D-00 | 9 - 14 | JX3-46319-00 | 11 – 15 | JY2-7810M-00 | 19 - 27 | JB2-7830A-00 | 13 - 25 | |
| JB2-22172-00 | 1 - 2 | JY2-25100-00 | 3 – 24 | JB2-2588H-00 | 9 – 5 | JB3-46321-00 | 11 – 18 | JY2-78113-00 | 15 - 17 | JB2-7830B-00 | 13 - 27 | |
| JY3-22210-00 | 1 - 7 | 012 20100 00 | 12 - 14 | JB2-2588J-00 | 9 - 6 | JB3-46351-00 | 11 – 19 | JY2-78117-00 | 16 - 2 | JB2-7830C-00 | 18 - 28 | |
| 5GJ-22426-00 | 2 – 13 | JX4-2510S-20 | 3 – 27 | JB2-25896-00 | 9 - 18 | JB3-46361-00 | 11 - 20 | JY2-78118-00 | 16 - 3 | JB2-7830D-00 | 18 - 32 | |
| JB9-22501-09 | 2 - 1 | 0,71 20100 20 | 12 - 17 | 3JD-25917-00 | 6 - 7 | JB3-46362-00 | 11 - 21 | JB6-7811V-00 | 15 - 30 | JB3-7830E-00 | 18 - 16 | |
| JY6-22504-00 | 2 - 4 | JY2-25110-00 | 3 - 28 | | 6 – 21 | JB2-46411-00 | 11 – 25 | JB3-78130-00 | 16 - 9 | JB3-7830E-10 | 18 - 18 | |
| JB8-22506-L9 | 2 - 2 | JY8-2512A-01 | 3 - 36 | | 7 - 7 | JB2-46414-00 | 11 - 27 | JB3-78130-10 | 16 - 9 | JB3-7830F-00 | 18 - 20 | |
| JX4-2254R-01 | 16 - 16 | 010 2012/1 01 | 12 - 21 | | 7 – 21 | JB2-46415-00 | 11 - 28 | JB3-78130-20 | 16 - 9 | JB3-7830F-10 | 18 - 22 | |
| JB2-22571-00 | 2 - 6 | JY8–25180–00 | 3 - 25 | JX2-25919-00 | 6 - 8 | JB2-46417-00 | 11 - 29 | JB3-78130-30 | 16 - 9 | JB2-78314-00 | 18 - 1 | |
| JY2-22572-00 | 2 - 7 | 0.0 20.00 00 | 12 - 15 | 0/12 20010 00 | 6 - 22 | JB3-46421-00 | 11 - 26 | JB3-78130-60 | 16 - 9 | JX4–7831L–00 | 13 - 31 | |
| JX4-22597-00 | 2 - 9 | JB2-25310-00 | 12 - 18 | | 7 – 8 | JY2-46511-00 | 12 - 9 | JB3-78139-00 | 15 – 27 | JB2-7831N-00 | 18 - 39 | |
| JY4-23350-00 | 3 - 18 | JX2-2580T-02 | 6 - 3 | | 7 – 22 | JY2-46512-00 | 12 - 10 | JB2-7813F-00 | 13 - 26 | JY2-78328-20 | 15 - 10 | |
| JX4-23400-01 | 4 - 9 | 0/12 20001 02 | 7 - 3 | 3JD-25926-00 | 6 - 12 | JX2-46540-00 | 12 - 1 | JB2-7813G-00 | 13 - 28 | JY3-78329-00 | 16 - 11 | |
| JX4-23417-00 | 4 – 27 | JX2-2580U-02 | 6 – 17 | 000 20020 00 | 6 - 26 | JX2-46550-00 | 12 - 5 | JY3-7813H-00 | 16 - 18 | JX4-7832F-00 | 18 - 2 | |
| JX4-23427-00 | 4 - 30 | 0/12 20000 02 | 7 - 17 | | 7 - 12 | JN3-47559-00 | 11 - 46 | JB3-78140-00 | 16 - 10 | JX4-7832H-00 | 16 - 12 | |
| 0/11 20127 00 | 4 - 36 | JB2-25816-00 | 9 - 19 | | 7 – 26 | JB8-77142-00 | 16 - 28 | JB3-78140-10 | 16 - 10 | JX4-78334-01 | 18 - 41 | |
| JX4–23445–00 | 4 - 26 | JB2-2581J-00 | 9 - 4 | 1UY-25926-51 | 6 - 10 | JX4-77157-00 | 15 - 16 | JB3-78140-20 | 16 - 10 | JX4–7833H–00 | 16 - 13 | |
| JX2-23510-00 | 3 - 21 | 1UY-25824-51 | 6 - 9 | 101 20020 01 | 6 - 24 | JY3-77174-00 | 13 - 13 | JB3-78140-30 | 16 - 10 | JB2-7833K-10 | 18 - 13 | |
| JX2-23520-00 | 3 - 22 | | 6 - 23 | | 7 - 10 | JX4–77188–00 | 15 - 15 | JB3-78140-60 | 16 - 10 | JN5-78357-10 | 4 - 37 | |
| 2HR-23526-00 | 3 - 2 | | 7 - 9 | | 7 – 24 | JB2-77201-02 | 13 - 1 | JB3-78141-00 | 16 – 4 | JX4-78358-00 | 4 - 39 | |
| | 3 - 11 | | 7 – 23 | 3TB-25933-00 | 6 - 15 | JB2-77202-02 | 13 - 15 | JY2-78142-00 | 16 - 8 | JX4-7835E-00 | 15 - 11 | |
| JB2-23540-00 | 3 - 1 | 1UY-25825-51 | 6 - 16 | 012 20000 00 | 6 - 29 | JY2-77212-10 | 13 - 10 | JX4-7814E-00 | 16 - 20 | JB2-78361-50 | 19 - 16 | |
| JX4-23549-01 | 3 – 3 | 101 20020 01 | 6 - 30 | | 7 - 15 | JB2-77213-00 | 13 - 2 | JX4–7814H–00 | 15 - 9 | JX7-7836H-00 | 18 - 14 | |
| JY8–23570–01 | 3 - 10 | | 7 - 16 | | 7 – 29 | JB2-77214-00 | 13 - 3 | JY3–78150–10 | 16 - 17 | JB2-78392-00 | 18 - 8 | |
| JX4-23579-01 | 3 - 12 | | 7 - 30 | 1UY-25937-51 | 6 - 6 | JX4-77217-00 | 13 - 6 | JX4–78164–00 | 14 – 2 | JB2-78393-00 | 18 - 11 | |
| JY6-23810-00 | 4 - 1 | JB2-25826-00 | 9 - 21 | | 6 - 20 | JY3-77223-00 | 13 - 8 | JX4–78165–00 | 14 – 3 | JX4-78402-20 | 19 – 21 | |
| JX4-23812-00 | 4 – 12 | JX2-2582A-00 | 9 - 35 | | 7 - 6 | JB2-77233-01 | 13 - 14 | JB2-7817F-00 | 18 – 31 | JB6-78404-50 | 19 - 6 | |
| JR9-23823-01 | 4 - 28 | JX2-2582T-00 | 6 - 1 | | 7 – 20 | JB2-77261-00 | 13 – 4 | JB2-7817G-00 | 18 - 35 | JB6-78405-60 | 19 - 2 | |
| JR7-23833-00 | 4 - 24 | 0/12 20021 00 | 7 - 1 | 1UY-25938-51 | 6 - 11 | JB2-77262-00 | 13 – 5 | JB2-78180-00 | 14 - 8 | JX4–78407–20 | 19 - 19 | |
| JX4-23837-00 | 4 - 20 | JB2-2583T-00 | 9 – 16 | | 6 – 25 | JY3-77263-01 | 13 - 12 | JX2-78181-00 | 15 – 24 | JB6-78410-61 | 19 - 1 | |
| JN5-23838-00 | 4 - 3 | JB2-25852-00 | 9 - 20 | | 7 - 11 | JB2-77271-00 | 13 - 18 | JB2-78187-00 | 17 - 1 | JB6-78413-00 | 19 – 23 | |
| JX4-23841-00 | 4 – 25 | 2GU-25866-00 | 9 - 15 | | 7 – 25 | JB2-77275-00 | 13 - 19 | JX4-7818E-00 | 14 - 9 | JX4–78418–20 | 19 - 20 | |
| JR7-23844-00 | 4 - 18 | JB2-25871-00 | 9 - 7 | JX2-25961-00 | 6 - 13 | JB2-77283-00 | 13 - 17 | JX4-7818F-00 | 14 - 10 | JB9–78420–10 | 19 - 5 | |
| JR7-23848-00 | 4 - 19 | JB2-25872-00 | 9 - 1 | UNE 20001 00 | 6 - 27 | JB2-77510-00 | 14 - 1 | JB2-78191-00 | 17 – 4 | JY6-78423-10 | 19 - 11 | |
| JX4–2384N–00 | 4 – 11 | JB2-25873-00 | 9 – 2 | | 7 – 13 | JX4-77520-00 | 14 – 6 | JB2-78192-00 | 17 – 5 | JR7-78426-00 | 19 - 9 | |
| J50-23857-00 | 4 – 2 | JB2-25874-00 | 9 - 3 | | 7 – 27 | JF7-77563-00 | 14 - 12 | JF7-78214-00 | 18 - 25 | JX4-78427-00 | 16 - 14 | |
| JR7-23866-00 | 4 - 22 | 5KM-25875-00 | 9 - 37 | JB2-26326-00 | 9 - 17 | JB2-77711-00 | 15 – 21 | JB2-78231-00 | 16 - 24 | JY2-78427-00 | 16 - 5 | |
| JB6-2386N-01 | 4 - 8 | JB2-25876-00 | 9 - 39 | JB2-27200-00 | 5 - 1 | JB5-77741-00 | 15 – 22 | JB2-78241-00 | 16 - 26 | JX4–7842F–00 | 19 - 33 | |
| JX4-23876-00 | 4 – 29 | JX2-2587A-00 | 9 - 43 | JB2-27211-00 | 5 - 3 | JB9-77742-00 | 15 - 26 | JB2-78243-00 | 15 - 2 | JX4-7842G-00 | 19 - 34 | |
| 0/14 200/0 00 | 4 - 35 | JB2-25880-00 | 9 - 22 | JB2-27218-00 | 9 – 23 | JY6-77762-10 | 4 - 38 | JB2-78244-00 | 15 - 3 | JF7-78433-00 | 19 - 3 | |
| JX4–2387A–01 | 4 - 10 | JX2-25882-10 | 9 - 8 | JB2-27222-00 | 9 - 24 | JT2-77766-22 | 16 - 30 | JX4-78273-00 | 15 - 31 | 0.7 70100 00 | 19 - 7 | |
| JX4-2387E-00 | 4 - 13 | JX3-25883-10 | 9 - 9 | JB2-27229-00 | 9 - 26 | JY4-77768-10 | 13 - 16 | J50-78274-10 | 18 - 26 | JY3-78460-00 | 2 - 11 | |
| JR7-2387F-00 | 4 - 16 | JX2-25885-11 | 9 - 34 | JB2-27263-00 | 5 - 15 | JB5–78100–00 | 15 - 1 | JX4–78297–01 | 10 - 20 | JY2-78478-00 | 19 - 30 | |
| JR7-2387G-00 | 4 - 14 | JX2-25887-00 | 9 - 42 | JB2-27275-00 | 8 - 2 | JX4–78101–00 | 15 – 12 | JX5–78297–11 | 22 - 19 | JY2-78484-00 | 19 - 25 | |
| JR7-2387J-00 | 4 – 17 | JB2-2588A-00 | 9 - 10 | JB2-27411-00 | 15 - 19 | JX4-78101-10 | 15 - 12 | JY2-78298-30 | 15 - 5 | JY8-81129-00 | 20 - 16 | |
| JR7-2387K-00 | 4 - 15 | JB2-2588B-00 | 9 - 11 | JY2-27801-01 | 10 - 1 | JX4–78101–10 | 15 - 12 | JB5-78299-00 | 18 - 10 | JT2-81135-00 | 20 - 10 20 - 7 | |
| | | | | | | | | | | | | |

NUMERICAL INDEX

| | REF. | | REF. | | REF. | | REF. | | REF. | | REF. |
|--------------|---------|--------------|---------|-------------|---------|-------------|---------|-------------|---------|-------------|---------|
| PART NO. | NO. | PART NO. | NO. | PART NO. | NO. | PART NO. | NO. | PART NO. | NO. | PART NO. | NO. |
| JT2-81150-00 | 20 – 2 | JN9-85885-00 | 10 – 2 | 90179–06020 | 13 – 22 | 90269–07064 | 15 – 4 | 91402–25020 | 4 - 34 | 95802-06012 | 9 - 40 |
| JT2-81152-00 | 20 - 5 | JB2-85930-09 | 8 - 1 | 90179-06021 | 18 – 17 | | 16 – 25 | 91490-25020 | 9 - 28 | | 10 - 6 |
| JT2-81157-00 | 20 - 3 | JY3-86182-00 | 21 – 3 | | 18 – 19 | | 16 – 27 | 91609-40040 | 11 – 32 | 95802-06016 | 19 – 22 |
| JX3-81160-00 | 20 - 4 | JY3-86281-20 | 11 – 33 | | 18 – 21 | 90269-10005 | 15 – 8 | 91690-20020 | 13 – 9 | 95802-06020 | 22 – 22 |
| JT2-81218-00 | 20 – 15 | JY3-86281-30 | 11 – 34 | | 18 – 23 | | 15 – 18 | 91690-30012 | 13 – 11 | 95802-06025 | 9 - 41 |
| JT2-81252-00 | 20 - 8 | JX3-86290-00 | 11 – 38 | 90179-06059 | 18 - 30 | | 15 – 20 | 92902-08100 | 9 - 25 | 95802-06030 | 16 - 6 |
| JT2-81352-00 | 20 - 10 | JY3-86514-00 | 21 – 10 | | 18 – 34 | | 15 – 25 | 92902-08200 | 19 – 14 | 95802-06040 | 16 – 15 |
| JT2-81353-00 | 20 – 18 | JY3-87214-00 | 21 – 2 | 90179–06636 | 18 - 9 | | 16 – 19 | 93102-20143 | 11 – 12 | 95802-08014 | 22 – 7 |
| JT2-81452-00 | 20 - 12 | JT2-88109-20 | 21 – 12 | | 18 – 12 | | 16 – 22 | 93102-25017 | 11 – 5 | 95802-08035 | 5 - 6 |
| JT2-81552-00 | 20 - 17 | JB4-8A210-L0 | 21 – 1 | 90179–08491 | 11 – 48 | | 17 – 7 | 93102-25360 | 11 – 6 | 95812-06010 | 8 - 3 |
| JT2-81652-00 | 20 - 13 | JX2–W0045–11 | 6 - 14 | 90179–08689 | 18 – 29 | 90338-08174 | 20 - 24 | | 11 – 13 | 95812-06050 | 20 - 19 |
| 5GM-81677-00 | 9 - 32 | | 7 - 14 | | 18 – 33 | 90338-15004 | 16 – 29 | 93102-35109 | 12 – 3 | 95812-08012 | 8 - 4 |
| JT2-81811-00 | 20 - 14 | JX2–W0045–21 | 6 - 28 | 90179-10031 | 3 - 32 | 90338-24204 | 18 - 40 | | 12 – 7 | 95812-08020 | 2 - 10 |
| JX3-81822-00 | 20 - 9 | | 7 – 28 | | 12 – 20 | 90340-14036 | 11 – 16 | 93210–132A8 | 5 – 11 | | 4 - 7 |
| JX3-81823-00 | 20 – 21 | 3GD-W0047-00 | 6 - 5 | 90179-20016 | 12 – 11 | 90384-14080 | 5 - 2 | 93305-00602 | 3 - 29 | 95812-08025 | 9 - 29 |
| JT2-8184J-00 | 20 - 11 | | 6 - 19 | 90185–06153 | 22 – 12 | 90387-046N7 | 4 - 43 | 93306-00803 | 11 – 4 | 95812-08035 | 20 - 23 |
| JY8-81890-02 | 20 – 1 | | 7 – 5 | 90185-10019 | 5 - 10 | 90387-0600V | 22 – 24 | | 11 – 11 | 95812-08055 | 13 - 30 |
| JT2-81950-01 | 22 - 20 | | 7 - 19 | 90185-12009 | 1 – 5 | 90387-06553 | 13 – 20 | 93306-20401 | 11 – 3 | | 18 – 37 |
| JB9-81962-00 | 21 - 14 | 3TB-W0057-00 | 6 - 4 | 90201-03313 | 15 - 6 | 90387-10109 | 5 - 12 | | 11 – 10 | 95812-08075 | 11 – 47 |
| JB2-81977-10 | 22 – 3 | | 6 - 18 | 90201–044H9 | 4 - 41 | 90387-15019 | 18 - 6 | 93306-20501 | 11 – 2 | 95812-10016 | 1 – 13 |
| JN2-81980-01 | 22 – 28 | | 7 - 4 | 90201-06020 | 13 – 21 | 90387-252M8 | 11 – 24 | 93306-30578 | 12 – 2 | 95812-10030 | 12 – 13 |
| JT2-82123-00 | 22 – 9 | | 7 – 18 | | 19 – 29 | 90387-30006 | 3 - 23 | | 12 - 6 | 95812-10045 | 1 – 8 |
| JH2-82133-00 | 22 – 11 | 90101-10038 | 12 – 12 | 90201-06049 | 19 – 32 | 90401-10015 | 9 - 30 | 93900-00022 | 3 - 26 | 95812-10090 | 5 - 9 |
| JB8-82133-L0 | 22 – 18 | 90105-05331 | 10 - 3 | | 19 - 36 | 90430-14043 | 11 – 17 | | 12 - 16 | 95812-12065 | 1 - 4 |
| JY3-8213F-00 | 22 - 10 | 90105-06452 | 11 - 43 | 90201-06072 | 22 – 13 | 90447-25004 | 22 - 42 | 95022-06012 | 9 - 36 | 95822-06012 | 14 – 4 |
| JB8-8213F-L0 | 22 – 15 | 90105-08096 | 19 – 12 | 90201-06085 | 22 – 25 | 90462-05059 | 15 – 28 | | 21 – 7 | 95822-06016 | 21 - 9 |
| 4FM-82151-00 | 22 - 32 | | 19 - 17 | 90201-06115 | 18 – 4 | 90462-06007 | 21 – 5 | 95022-08025 | 14 – 7 | 95822-06030 | 5 - 4 |
| 5JJ-82151-10 | 22 – 29 | 90105-08198 | 19 - 15 | 90201-06116 | 18 – 5 | 90462-08007 | 11 - 36 | 95602-06200 | 2 - 14 | 95822-08014 | 5 - 16 |
| 5JJ-82151-20 | 22 - 30 | 90105-10116 | 3 - 8 | 90201-08050 | 22 - 16 | 90464-04002 | 9 - 33 | | 21 - 6 | | 20 - 22 |
| 5JJ-82151-40 | 22 – 31 | 90105-10221 | 3 - 16 | 90201-08088 | 9 - 27 | 90464-16021 | 10 - 7 | 95602-10200 | 1 - 9 | 95822-08016 | 2 - 3 |
| JY8-82211-00 | 22 - 37 | 90105-10283 | 4 - 31 | 90201-08730 | 18 - 36 | 90464-50001 | 22 - 46 | | 3 - 17 | 95822-08040 | 11 – 7 |
| JY8-82212-00 | 22 - 38 | 90105-102A9 | 6 - 31 | | 19 – 13 | 90465-12356 | 22 - 35 | | 3 - 20 | 95822-08050 | 11 – 8 |
| JY8-82213-00 | 22 - 39 | | 7 – 31 | | 19 – 18 | 90465-13152 | 17 – 2 | 95602-12100 | 4 - 4 | 95822-10025 | 2 - 5 |
| JY8-82214-00 | 22 - 40 | 90105-10348 | 11 - 30 | 90201-10118 | 9 - 31 | | 22 - 33 | 95602-12200 | 1 – 12 | 95822-10045 | 3 - 19 |
| JY3-82221-00 | 22 - 43 | 90105-10728 | 3 - 5 | 90201-105A2 | 4 - 32 | | 22 - 41 | | 11 - 40 | 95827-08065 | 14 – 5 |
| JX2-8234W-01 | 11 – 41 | 90105-12031 | 1 – 11 | 90201-12190 | 4 - 5 | 90465-13275 | 17 – 3 | 95604-16200 | 3 - 34 | 95880-06016 | 18 – 15 |
| JX6-82510-00 | 22 – 1 | 90109-06212 | 16 – 1 | 90201-12195 | 11 – 39 | | 22 - 34 | 95607-10200 | 3 - 9 | 95880-06020 | 18 – 24 |
| J44-82511-00 | 22 – 2 | 90109-06302 | 9 - 44 | 90201–121J0 | 1 - 6 | 90480-13398 | 15 - 14 | 95702-06500 | 5 - 5 | | 19 – 28 |
| JY3-82519-00 | 11 – 37 | 90109-08221 | 6 - 2 | 90201-163M0 | 3 - 33 | 90480-13567 | 15 – 23 | 95702-08500 | 4 - 6 | 95880-06025 | 13 – 24 |
| JB2-82530-00 | 5 - 13 | | 7 – 2 | 90201-20032 | 11 – 22 | 90480-16278 | 22 – 23 | | 5 - 7 | 95880-06030 | 18 – 3 |
| JB1-82590-00 | 22 – 27 | 90111-08027 | 14 - 11 | 90201-20033 | 11 – 23 | 90480-25004 | 18 – 7 | | 5 - 14 | 95880-08025 | 19 - 26 |
| JB3-82617-K0 | 22 - 6 | 90114-10019 | 3 - 31 | 90206-38001 | 20 - 20 | 90502-10013 | 4 - 42 | | 5 – 17 | 97022-05012 | 21 – 8 |
| JF7-82817-22 | 10 - 4 | | 12 - 19 | 90267-32004 | 15 – 7 | 90508-40015 | 5 - 8 | | 22 – 17 | 97022-06025 | 19 - 10 |
| JT2-83325-00 | 20 - 6 | 90150-06015 | 21 - 4 | 90267-48101 | 2 - 8 | 91312-06016 | 11 – 35 | | 22 – 21 | 97080-06016 | 19 - 35 |
| JN3-83383-10 | 22 - 36 | 90153-06034 | 22 - 26 | | 17 - 6 | 91317-08045 | 11 - 44 | 95702-10500 | 3 - 6 | 97080-06020 | 19 - 31 |
| JX3-8350C-00 | 22 - 4 | 90157-06068 | 18 - 27 | 90269-06003 | 18 - 38 | 91402-25020 | 3 - 7 | 95802-06010 | 11 - 42 | 97507-05512 | 10 - 5 |
| JT1-83614-00 | 22 - 44 | 90171-12001 | 3 - 14 | 90269-07010 | 16 - 7 | | 3 - 15 | 95802-06012 | 2 – 12 | 97702-50014 | 15 - 29 |
| JY3-83688-00 | 11 - 45 | | 4 - 33 | | 16 – 23 | | 3 - 35 | | 9 - 38 | | 22 – 5 |
| | | | | | | | | | | | |

| NUMERICAL I | NDEX |
|-------------|------|
|-------------|------|

| PART NO. | REF. NO. | PART NO. | REF. NO. | PART NO. | REF. NO. | PART NO. | REF. NO. | PART NO. | REF. NO. | PART NO. | REF. NO. |
|-------------|-------------|----------|-------------|----------|-------------|----------|-------------|----------|-------------|----------|-------------|
| 97702–50016 | 19 – 4 | | | | | | | | | | |
| 01102 00010 | 19 - 8 | | | | | | | | | | |
| 97707-30110 | 21 - 11 | | | | | | | | | | |
| 97707-40525 | 4 - 40 | | | | | | | | | | |
| 98780-04025 | 21 - 13 | | | | | | | | | | |
| 98780-06014 | 13 – 7 | | | | | | | | | | |
| 98780-06035 | 13 – 23 | | | | | | | | | | |
| 98902-06014 | 22 – 45 | | | | | | | | | | |
| 98980-06012 | 19 – 24 | | | | | | | | | | |
| 99009-30400 | 3 - 4 | | | | | | | | | | |
| 99009-32400 | 3 - 13 | | | | | | | | | | |
| 99009-55500 | 3 - 30 | | | | | | | | | | |
| 99009-62500 | 12 - 4 | | | | | | | | | | |
| 00500 10010 | 12 – 8 | | | | | | | | | | |
| 99530-12016 | 11 - 14 | | | | | | | | | | |
| 99530-14016 | 11 – 31 | | | | | | | | | | |